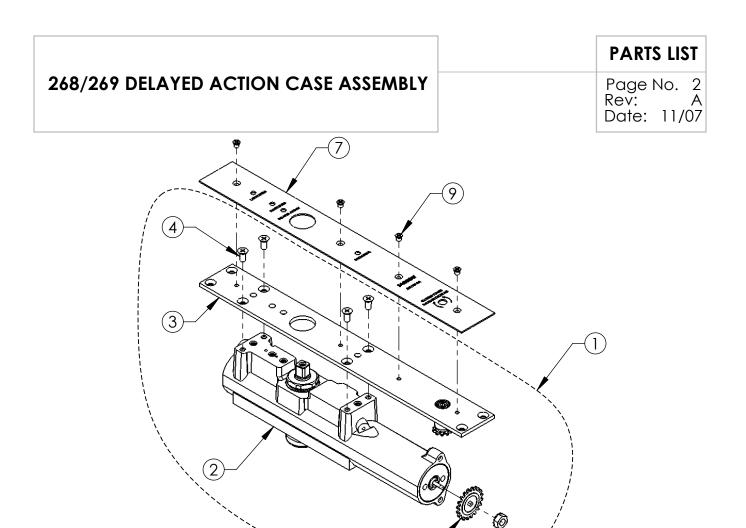


"CIII	run No.	Description	Gry.	Comments	
1	63-4356	268 Case & Plate Assembly (Left Hand)	- 1		
	63-4357	268 Case & Plate Assembly (Right Hand)			
	63-4383	269 Case & Plate Assembly (Left Hand)			
	63-4384	269 Case & Plate Assembly (Right Hand)			
	63-3585	268 Closer Body (Right Hand)	- 1		
2	63-3586	268 Closer Body (Left Hand)			
	63-4377	269 Closer Body (Left Hand)		Included In Item 1	
	63-4378	269 Closer Body (Right Hand)			
3	63-3620	Mounting Plate Assembly	1		
4	01-1019	#12-24 x 1/2" Phillips Flat Head Machine Screw	4		
5	63-0047	Main Gear	1		
6	01-9217	5/16"-24 Keps Locknut	1		
7	63-0770*	Cover Plate	1		
8	63-6340*	268/269 Screw Pack (Not Shown)	1		
9		#8-32 x 1/4" Phillips Flat Head Machine Screw	4		
10		#12 x 1 1/2" Phillips Flat Head Self Drilling/Tapping Screw (Not Shown)	4	Included In Item 8	
11		#12-24 x 3/4" Phillips Flat Head Machine Screw (Not Shown)	4		
* Flinish Required: Powder Coat Finishes - EB, ED, EN, EP, EAB Plated Finishes - 04, 10B, 26D					



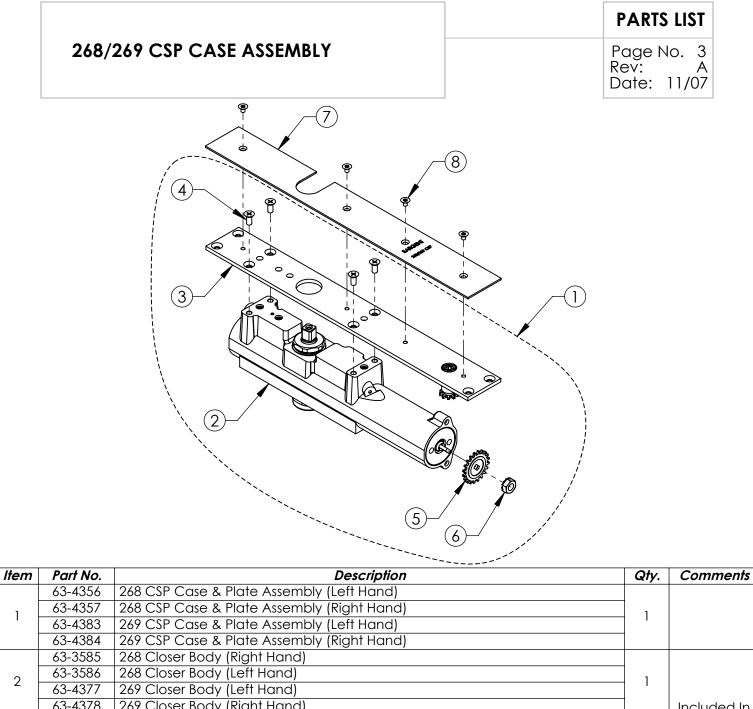


Item	Part No.	Description	Qty.	Comments		
1	63-4360	268 Delayed Action Case & Plate Assembly (Left Hand)	- 1			
	63-4361	268 Delayed Action Case & Plate Assembly (Right Hand)				
	63-4385	269 Delayed Action Case & Plate Assembly (Left Hand)				
	63-4386	269 Delayed Action Case & Plate Assembly (Right Hand)				
	63-3844	268 Delayed Action Closer Body (Right Hand)	- 1			
2	63-3845	268 Delayed Action Closer Body (Left Hand)		Included In Item 1		
	63-4379	269 Delayed Action Closer Body (Left Hand)				
	63-4380	269 Delayed Action Closer Body (Right Hand)				
3	63-3620	Mounting Plate Assembly	1			
4	01-1019	#12-24 x 1/2" Phillips Flat Head Machine Screw	4			
5	63-0047	Main Gear	1			
6	01-9217	5/16"-24 Keps Locknut	1			
7	63-0773*	Delayed Action Cover Plate	1			
8	63-6340*	268/269 Screw Pack (Not Shown)	1			
9		#8-32 x 1/4" Phillips Flat Head Machine Screw	4			
10		#12 x 1 1/2" Phillips Flat Head Self Drilling/Tapping Screw (Not Shown)	4	Included In Item 8		
11		#12-24 x 3/4" Phillips Flat Head Machine Screw (Not Shown)	4	nomo		
* Fli	* Flinish Required: Powder Coat Finishes - EB, ED, EN, EP, EAB Plated Finishes - 04, 10B, 26D					

(5

6



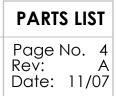


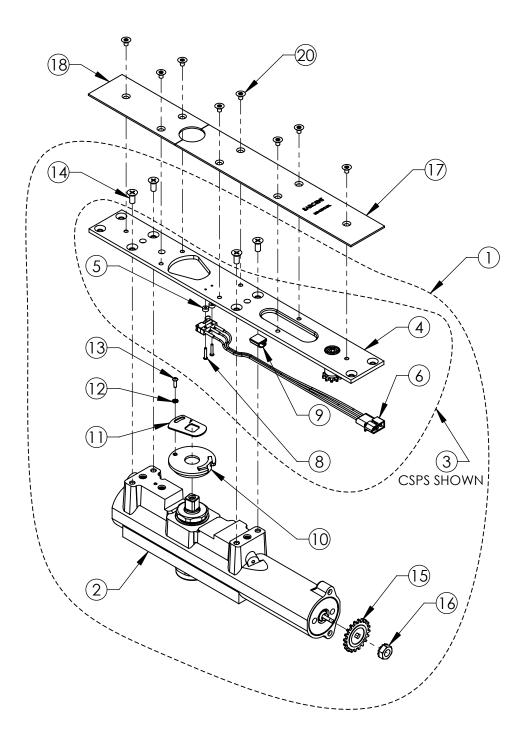
	63-4377	269 Closer Body (Left Hand)	I		
	63-4378	269 Closer Body (Right Hand)		Included In	
3	63-3620	Mounting Plate Assembly	1	Item 1	
4	01-1019	#12-24 x 1/2" Phillips Flat Head Machine Screw	4		
5	63-0047	Main Gear	1		
6	01-9217	5/16"-24 Keps Locknut	1		
7	63-0772*	CSP Cover Plate	1		
8	63-6341*	268/269 Security Screw Pack (Not Shown)	1		
9		#8-32 x 1/4" 6 Lobe Tamper Resistant Flat Head Machine Screw	4		
10		#12 x 1 1/2" 6 Lobe Tamper Resistant Flat Head Wood Screw (Not Shown)	4	Included In Item 8	
11		#12-24 x 3/4" 6 Lobe Tamper Resistant Flat Head Machine Screw (Not Shown)	4		
* Fli	* Flinish Required: Powder Coat Finishes - EB, ED, EN, EP, EAB Plated Finishes - 04, 10B, 26D				



ASSA ABLOY

## 268/269 CSPS/CSPD CASE ASSEMBLY







ASSA ABLOY

ASSA ABLOY, the global leader in door opening solutions

		9/269 CSPS/CSPD CASE ASSEMBLY ONTINUED)	Po Re	ARTS age N ev: ate:	o. 5 A
(	4 7- tem 3 (63-4	5 6 6 6 6 6 6 6 6 6 6 6 6 6	6 Ounting		
ltem	Part No.	Description	CSPS	CSPD	Comments
		_	Qty.	Qty.	Comments
-	63-4354 63-4355	268 CSPS Case & Plate Assembly (Left Hand) 268 CSPS Case & Plate Assembly (Right Hand)	1	-	
-	63-4366	268 CSPD Case & Plate Assembly (Left Hand)			
ł	63-4367	268 CSPD Case & Plate Assembly (Right Hand)		1	
1	63-4387	269 CSPS Case & Plate Assembly (Left Hand)			
ł	63-4388	269 CSPS Case & Plate Assembly (Right Hand)	1	-	
ł	63-4389	269 CSPD Case & Plate Assembly (Left Hand)			
ŀ	63-4390	269 CSPD Case & Plate Assembly (Right Hand)		1	
	63-3623	268 CSPS/CSPD Closer Body (Left Hand)			
ŀ	63-3624	268 CSPS/CSPD Closer Body (Right Hand)	-		
2	63-4381	269 CSPS/CSPD Closer Body (Left Hand)	1	1	Included In
ł	63-4382	269 CSPS/CSPD Closer Body (Right Hand)	-		Item 1
	63-4358	CSPS Mounting Plate & Switch Assembly	1	_	nonn
3	63-4359	CSPD Mounting Plate & Switch Assembly	-	1	
	63-3621	CSPS Mounting Plate Assembly	1	-	
4	63-4336	CSPD Mounting Plate Assembly	-	1	
5	63-0808	Spacer	2	4	
6	63-4333	Switch Assembly (Simulated Roller)	1	1	Included In
7	63-4334	Switch Assembly (Flat)	-	1	Item 3
8	01-1496	#2-56 x 1/2" Phillips Pan Head Machine Screw	2	4	
9	01-0150	Wire Clip	1	2	
10	63-0787	Cam	1	1	
11	63-0789	Cam Driver	1	1	
12	01-9105	#4 External Tooth Lock Washer	1	1	
13	01-4449	#4-40 x 3/8" Button Head Socket Cap Screw	1	1	Included In
14	01-1019	#12-24 x 1/2" Phillips Flat Head Machine Screw	4	4	Item 1
15	63-0047	Main Gear	1	1	
16	01-9217	5/16"-24 Keps Locknut	1	1	
17	63-0793*	Cover Plate (Long)	1	1	
18	63-0794*	Cover Plate (Short)	1	1	
19	63-6341*	268/269 Security Screw Pack (Not Shown)	1	1	
20		#8-32 x 1/4" 6 Lobe Tamper Res. Flat Head Machine Screw	8	8	
20		$\#12 \times 1 1/2$ " 6 Lobe Tamper Res. Flat Head Wood Screw (Not Shown)	4	4	Included In
22		#12×11/2 blobe tamper kes. Har head wood selew (Not shown) #12-24 x 3/4" 6 Lobe Tamper Res. Fl. Head Machine Screw (Not Shown)	4	4	Item 19
		ed: Powder Coat Finishes - EB, ED, EN, EP, EAB Plated Finishes - 04, 10B, 26D		<u> </u>	<u> </u>

