

Parts Manual

Prices Effective June 1, 2022



Experience a safer and more open world

Adams Rite

Limited Warranty

Adams Rite warrants that its products sold under the Adams Rite brand in the United States of America are warranted free from defects in workmanship and materials under normal use and service. This warranty does not cover defects or damage arising from improper installation, lack of or improper maintenance, improper storage, shipping and handling, corrosion, erosion, ordinary wear and tear, misuse, abuse, accident, unauthorized service, or use with unauthorized non-Adams Rite products or parts. This warranty is void if any modification is made to the product, regardless of whether the modifications are made at the risk of the party making the modification.

Should any defect of manufacture (in material or workmanship) occur in its products, Adams Rite, upon prompt notification and proof to its satisfaction that the product was defective in manufacture for the use intended by Adams Rite, will at its option, exchange the product, repair the product, or refund the price charged by Adams Rite, FOB factory within the stated time frame listed below.

- **10 years** on all mechanical products from the date of manufacture
- 5 years on the following electromechanical product categories from the date of manufacture, deadlocks, dead latches, exit devices*, electric strikes, trims, power supply & accessories
 - * NOTE: The MLR option (motorized electric latch retraction) is supported by a 1-year electro mechanical warranty. When powered by an Adams Rite PS-EXIT power supply the 1-year warranty is upgraded to 5 years
- 3 years on the following access control products from the date of manufacture, RT1050, 3090-150.

THIS WARRANTY IS IN LIEU OF ALL OTHER EXPRESS WARRANTIES. TO THE EXTENT PERMITTED BY LAW, ALL IMPLIED WARRANTIES ARE LIMITED TO THE DURATION OF THIS WARRANTY. ADAMS RITE IS A DIVISION OF HANCHETT ENTRY SYSTEMS, INC. HANCHETT ENTRY SYSTEMS, INC. SHALL NOT BE LIABLE FOR ANY INCIDENTAL OR CONSEQUENTIAL DAMAGES. SOME STATES DO NOT ALLOW LIMITATIONS ON HOW LONG AN IMPLIED WARRANTY LASTS OR THE EXCLUSION OR LIMITATION OF INCIDENTAL OR CONSEQUENTIAL DAMAGES, SO THE ABOVE LIMITATION OR EXCLUSIONS MAY NOT APPLY TO YOU. THIS WARRANTY GIVES YOU SPECIFIC LEGAL RIGHTS, AND YOU MAY ALSO HAVE OTHER RIGHTS WHICH VARY FROM STATE TO STATE.

Terms & Conditions

PRICES: All prices are subject to change without notice. Prices listed on the Adams Rite website will serve as the most current list price. All shipments will be made at prices in effect at the time of shipment. The customer shall be responsible for payment of all applicable sales and/or use taxes and freight costs.

MINIMUM ORDER: Minimum product charge per invoice is \$150.00 USD.

PAYMENT TERMS: Net thirty (30) days from date of invoice. Interest at the rate of up to 1-1/2% per month may be charged on all past due accounts. An order received on an account which has not been paid within 45 days of the date of invoice may not be processed until the account is current. Custom orders may require a deposit.

DELIVERY TERMS: All prices are Ex-works factory. Purchaser assumes the risk of loss or damage to the goods while in transit from the point of shipment. Adams Rite reserves the right to make delivery in installments. Installments shall be separately invoiced and paid for when due. Delay in delivery of an installment shall not relieve the purchaser of its obligation to accept remaining deliveries.

FREIGHT POLICY: All Purchase Orders received with a minimum net value of \$ 3,500 will qualify automatically for free standard freight within the continental United States. This minimum amount applies per Purchase Order to qualify and does not include free expedited freight. Oualified orders may ship partial or ship complete at your preference. Qualified orders that ship partial will not incur freight charges. All shipments that do not qualify for free freight will be charged for freight based upon our terms in effect at the time of shipment. Customers may provide their own carrier account number for expedited freight methods or for any Purchase Order to be used to cover freight costs. Minimum amounts are subject to change without notice.

SHORTAGE: Any claim for shortages must be made to Adams Rite in writing within one (1) week of receipt of merchandise.

WARRANTY RETURNS: A Customer Care Form (CCF) for defective product must be obtained from Alarm Controls before any merchandise can be returned. CCF's are valid for sixty (60) days from date of issuance Goods returned under the terms of Adams Rite Warranties may require a copy of the original invoice. **RETURNS:** A Customer Care Form (CCF) must be obtained from Adams Rite before any merchandise can be returned. CCF's are valid for sixty (60) days from date of issuance. Items returned are subject to restocking fees.

CANCELLATIONS: Any order may be subject to a 5% cancellation charge for catalog items. Cancellation of non-catalog or custom items will be subject to a 20% cancellation charge plus all costs (both direct and indirect) incurred by manufacturing at the point of cancellation that are properly allocated to the cancelled item(s).

LIMITATION OF LIABILITY: Neither party will be liable to the other for any delay or failure in performance arising directly out of war, sabotage, insurrection, riot, and any other act of civil disobedience, act of public enemy, fire, explosion, flood, storm, or other act of God or nature, or similar cause beyond its reasonable control, including shortage or unavailability of labor or materials. If, notwithstanding the foregoing limitations, Adams Rite has any liability to the purchaser, the purchaser agrees that the total liability to the purchaser for all losses, damages, and causes of action, whether in contract, equity, tort (including without limitation, negligence and gross negligence), or otherwise, will not exceed the amount the purchaser paid to Adams Rite for the products (including, without limitation, incidental or consequential damages, damages for lost profits or business interruption, and punitive damages).

NO THIRD PARTY LIABILITY: If the purchaser uses the Adams Rite Products on behalf of others or provides to others any products referenced herein, the Adams Rite Parties shall have no liability to such persons whatsoever, and the purchaser agree to defend and indemnify the Adams Rite Parties from any and all claims and demands asserted against them, and from any legal fees, costs and other expenses that the Adams Rite Parties incur therewith.

Canada

Customers purchasing from Door Security Solutions Canada can find Canadian Terms and Conditions at **www.assaabloy.ca/terms**.

Table of Contents

General Info

| Adams Rite Limited Warranty | 2 |
|---|----|
| Table of Contents | 3 |
| Deadlocks | |
| MS1850S Series MS® Deadlock | 4 |
| MS1850 Series MS® Accessories | 6 |
| 2190 Dual Force [®] Interconnected Deadbolt/Deadlatch | 8 |
| 2331 Heavy Duty Deadbolt | 10 |
| 4189/4190 Flush Locksets | 12 |
| 4430/4431 Flush Locksets | 14 |
| Deadlatches | |
| 4300 Steel Hawk [®] Electrified Deadlatch | 16 |
| 4781 Two-Point Deadlatch with Paddle | 18 |
| 4900 Heavy Duty Deadlatch | 20 |
| Exit Devices | |
| 3100 Series Surface Vertical Rod Exit Device | 22 |
| 3300 Series Mortise Exit Device | 24 |
| 3600 Series Concealed Vertical Rod | 26 |
| 3700 Series Rim Exit Device | 28 |
| 3900/8900 Series Surface Concealed Vertical Rod | 30 |
| 3889 Mullion | 32 |
| 3890 Mullion | 34 |
| 8099/8099M Dummy Pushbar | 36 |
| 8100 Series Surface Vertical Rod | 38 |
| 8200 Series Surface Vertical Rod | 40 |

| 8300 Series Mortise Exit Device | 42 |
|---------------------------------------|----|
| 8400 Series Mortise Exit Device | 44 |
| 8475 Mortise Mid-Panel Exit Device | 46 |
| 8500 Series Concealed Vertical Rod | 48 |
| 8600 Series Concealed Vertical Rod | 50 |
| 8675 Concealed Vertical Rod Mid-Panel | 52 |
| 8700 Series Rim Exit Device | 54 |
| 8800 Series Rim Exit Device | 56 |
| Accessories for Exit Devices | 58 |
| | |

Electric Strikes

Trim

| 3080 Series Entry Trim | 62 |
|-----------------------------------|----|
| 3090 eForce® Keyless Entry | 64 |
| 4550 MS® Deadlock Lever | 66 |
| 4590 Deadlatch Paddle | 68 |
| 4591 Deadlatch Paddle | 70 |
| 4600 Heavy Duty Deadlatch Handles | 72 |
| Cylinders | |
| 4024/4025/4026 Cylinder Pulls | 74 |

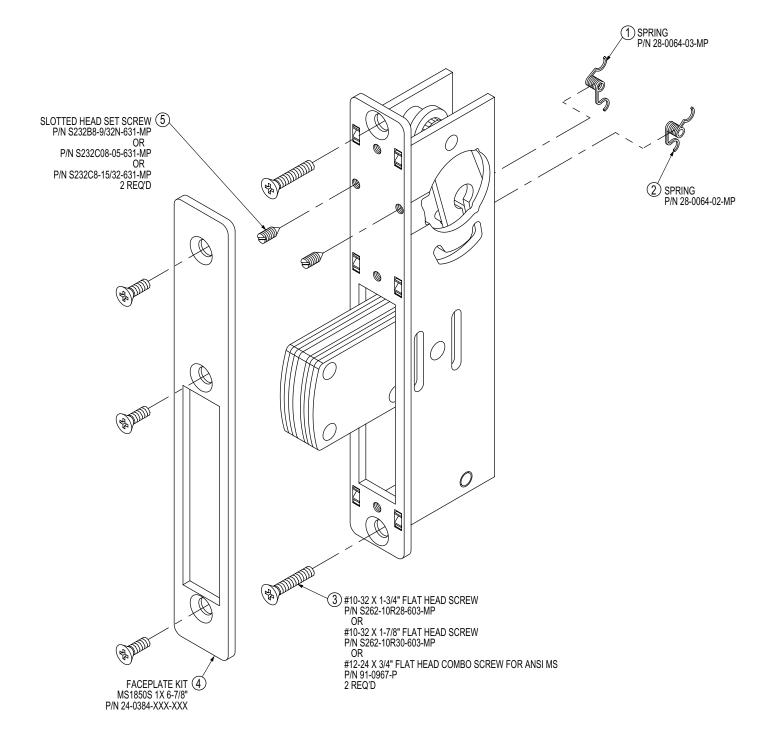
Accessories & Cylinders

| Accessories & Cylinders | 76 |
|-------------------------|----|
| | |

US adamsrite.com | 800 872 3267 | customerservice.adamsrite@assaabloy.com CANADA assaabloydss.ca | 800 461 3007 | sales.dss.ca@assaabloy.com

Patent pending and/or patent www.assaabloydss.com/patents. Copyright © 2022, Hanchett Entry Systems, Inc., an ASSA ABLOY Group company. All rights reserved. Reproduction in whole or in part without the express written permission of Hanchett Entry Systems, Inc. is prohibited. 60

MS1850S SERIES MS® DEADLOCK



4 DEADLOCKS

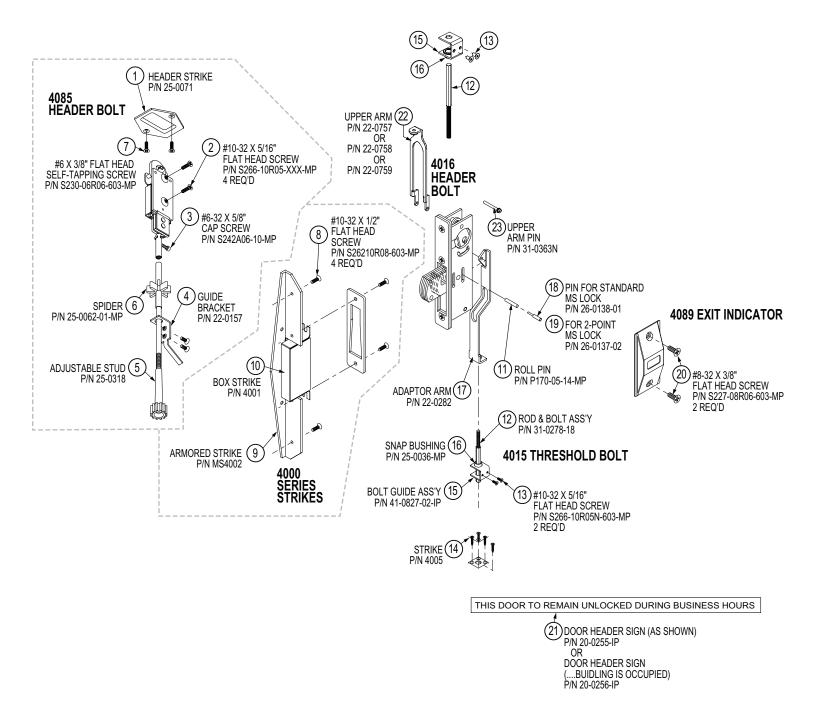
MS1850S SERIES MS® DEADLOCK

MS1850S Series MS® Deadlock

| ITEM | PART NUMBER | DESCRIPTION | UNITS PKGD | 2022 PRICE |
|------|---------------------|---|--------------------------|---------------------------|
| 1 | 28-0064-03-MP | Spring | Pkg. of 10 Pkg. of 10 | |
| 2 | 28-0064-02-MP | Spring | | |
| | S262-10R28-603-MP | #10-32 × 1-3/4" flat head screw for 7/8", 31/32" backset | Dire of 10 | |
| 3 | S262-10R30-603-MP | #10-32 \times 1-7/8" flat head screw for 1-1/8" backset | Pkg. of 10 | |
| | 91-0967-P | #12-24 × 3/4" flathead combo screw (ANSI hollow metal/wood doors) | Each | |
| | 24-0384-010-XXX | MS1850S flat faceplate kit for standard bolt, select 313, 335 or 628 finish | | |
| | 24-0384-110-XXX | MS1850S radius faceplate kit for standard bolt, select 313, 335 or 628 finish | | |
| | 24-0384-210-XXX | MS1850S LH bevel faceplate kit for standard bolt, select 313, 335 or 628 finish | | LIST |
| | 24-0384-310-XXX | MS1850S RH bevel faceplate kit for standard bolt, select 313, 335 or 628 finish | Each | |
| | 24-0384-410-XXX | MS1850S radius with weatherstrip faceplate kit for standard bolt, select 313, 335 or 628 finish | | |
| 4 | 24-0384-020-XXX | MS1850S flat faceplate kit for hookbolt and short bolt, select 313, 335 or 628 finish | | |
| | 24-0384-120-XXX | MS1850S radius faceplate kit for hookbolt and short bolt, select 313, 335 or 628 finish | | |
| | 24-0384-220-XXX | MS1850S LH bevel faceplate kit for hookbolt and short bolt, select 313, 335 or 628 finish | | |
| | 24-0384-320-XXX | MS1850S RH bevel faceplate kit for hookbolt and short bolt, select 313, 335 or 628 finish | | |
| | 24-0384-420-XXX | MS1850S radius with weatherstrip faceplate kit for hookbolt and short bolt, select 313, 335 or 628 finish | | |
| | S232B8-9/32N-631-MP | #8-32 × 9/32" slotted set screw for 7/8" backset | Pkg. of 10 | 24 . ⁰⁰ |
| 5 | S232C08-05-631-MP | #8-32 × 5/16" slotted head screw for 31/32" backset | | 13.00 |
| | S232C8-15/32-631-MP | #8-32 \times 15/32" slotted set screw for 1-1/8", 1-1/2" backset | Pkg. of 10 | |
| | 80-0180-5 | Installation Sheet, MS1850S/MS1850A | Each | Email Only |
| NS | 80-0180-4 | Installation Sheet, MS1850SN | | |

LIST = Refer to current pricelist $\,$ NS = Not shown





DEADLOCKS

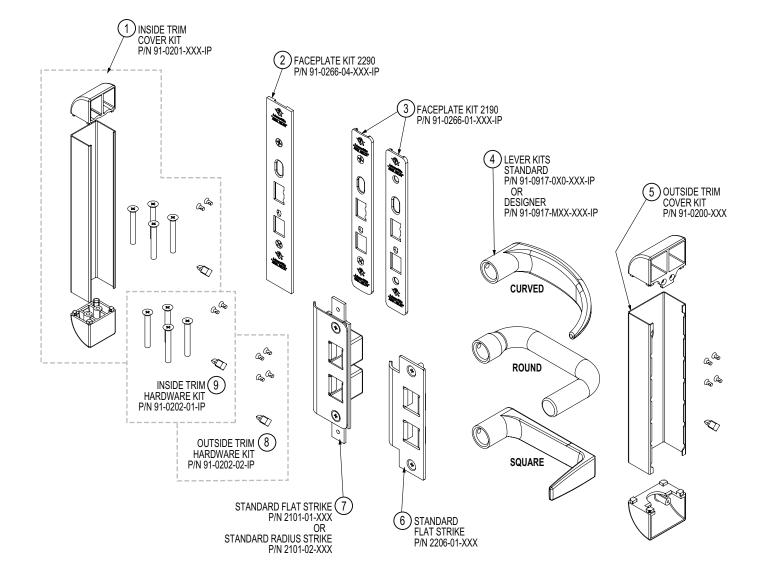
6

MS1850 Series MS® Accessories

| ITEM | PART NUMBER | DESCRIPTION | UNITS PKGD | 2022 PRICE |
|--------|----------------------------------|---|---|--------------------------------|
| 4085 | Header Bolt | | , i i i i i i i i i i i i i i i i i i i | |
| 1 | 25-0071 | Header strike | Each | ^{\$} 7. ⁰⁰ |
| 2 | S266-10R05N-119-MP | #10-32 × 5/16" flat head screw, 119 finish | Pkg. of 10 | \$15.00 |
| 2 | S266-10R05N-603-MP | #10-32 \times 5/16" flat head screw, 603 finish | Pkg. of 10 | \$12.00 |
| 3 | S242A06-10-MP | #6-32 × 5/8" cap screw | Pkg. of 10 | \$ 8 . ⁰⁰ |
| 4 | 22-0157 | Guide bracket | Each | \$ 8 . ⁰⁰ |
| 5 | 25-0318 | Adjustable stud | Each | \$ 8 . ⁰⁰ |
| 6 | 25-0062-01-MP | Spider | Pkg. of 10 | \$25. ⁰⁰ |
| 7 | S230-06R06-603-MP | #6-32 × 3/8" flat head self-tapping screw | Pkg. of 10 | \$8.00 |
| 4000 | Series Strikes | | | |
| 8 | S262-10R08-603-MP | #10-32 × 1/2" flat head screw | Pkg. of 10 | \$ 9 . ⁰⁰ |
| 9 | MS4002 | Armored strike, select 313, 335 or 628 finish | Each | List |
| 10 | 4001 | Box strike, select 313, 335 or 628 finish | Each | List |
| 4015 1 | hreshold Bolt | | | |
| 11 | P170-05-14-MP | Roll pin | Pkg. of 10 | \$10. ⁰⁰ |
| 12 | 31-0278-18 | Rod and bolt assembly, 4016 (cylinder height 53" max) | Each | \$30.00 |
| 13 | S266-10R05N-603-MP | #10-32 × 5/16" flat head screw, 603 finish | Pkg. of 10 | \$12.00 |
| 14 | 4005 | Strike for 4015 Threshold Bolt | Each | List |
| 15 | 41-0827-02-IP | Bolt guide assembly kit | Each | \$11.00 |
| 16 | 25-0036-MP | Snap bushing for 4016 Header Bolt | Pkg. of 10 | \$21. ⁰⁰ |
| 17 | 22-0282 | Adaptor arm, 4015, 1870, 1870HM, MS1837, 1877 | Each | \$35.00 |
| 4089 | Exit Indicator | | | |
| 18 | 26-0138-01 | Pin for standard MS deadlock | Each | \$7.00 |
| 19 | 26-0137-02 | Pin for MS two-point (MS deadlock × 4015 configuration) | Each | \$8.00 |
| 20 | S227-08R06-603-MP | #8-32 × 3/8" flat head screw | Pk. of 10 | \$7. ⁰⁰ |
| 24 | 20-0255-IP | Header sign (DURING BUSINESS HOURS) | | |
| 21 | 20-0256-IP | Header sign (BUILDING IS OCCUPIED) | Each | List |
| 4016 H | leader Bolt | | | |
| | 22-0757 Upper arm 1-1/8" backset | | | |
| 22 | 22-0758 | Upper arm 1-1/2" backset | Each | \$34. ⁰⁰ |
| | 22-0759 | Upper arm 31/32" backset | | |
| 23 | 31-0363N | Upper arm pin assembly | Each | \$8.00 |

LIST = Refer to current pricelist





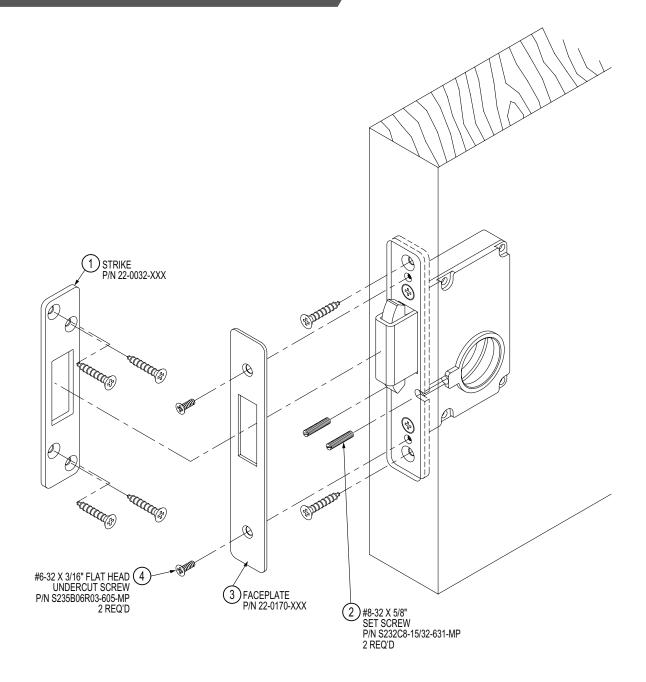
8

| ITEM | PART NUMBER | DESCRIPTION | UNITS PKGD | 2022 PRICE |
|------|----------------------|---|------------|----------------------------------|
| 1 | 91-0201-US32D | Inside trim cover kit, US32D finish | Each | \$66. ⁰⁰ |
| 2 | 91-0266-04-313-IP | Faceplate kit for 2290, 313 finish | Each | \$66. ⁰⁰ |
| 2 | 91-0266-04-628-IP | Faceplate kit for 2290, 628 finish | Each | LIST |
| 3 | 91-0266-01-313-IP | Faceplate kit for 2190, 313 finish | Each | LIST |
| | 91-0266-01-628-IP | Faceplate kit for 2190, 628 finish | Each | LIST |
| | 91-0197-010-10B-IP | Curved lever kit, 10B (613) finish | Each | LIST |
| | 91-0197-010-US32D-IP | Curved lever kit, US32D (630) finish | | |
| | 91-0197-020-10B-IP | Round lever kit, 10B (613) finish | | |
| | 91-0197-020-US32D-IP | Round lever kit, US32D (630) finish | Each | \$105. ⁰⁰ |
| | 91-0197-030-10B-IP | Square lever kit, 10B (613) finish | | |
| | 91-0197-030-US32D-IP | Square lever kit, US32D (630) finish | | |
| | 91-0197-MD0-10B-IP | Designer lever kit, Centro Series MD, 10B (613) finish | | |
| | 91-0197-MD0-US32D-IP | Designer lever kit, Centro Series MD, US32D (630) finish | | |
| | 91-0197-ME0-10B-IP | Designer lever kit, Aventura Series ME, 10B (613) finish | | |
| | 91-0197-ME0-US32D-IP | Designer lever kit, Aventura Series ME, US32D (630) finish | | |
| | 91-0197-MG0-10B-IP | Designer lever kit, Aventura Series MG, 10B (613) finish | | |
| | 91-0197-MG0-US32D-IP | Designer lever kit, Aventura Series MG, US32D (630) finish | | ^{\$} 164. ⁰⁰ |
| | 91-0197-MI0-10B-IP | Designer lever kit, Aventura Series MI, 10B (613) finish | | |
| 4 | 91-0197-MI0-US32D-IP | Designer lever kit, Aventura Series MI, US32D (630) finish | | |
| | 91-0197-MJ0-10B-IP | Designer lever kit, Centro Series MJ, 10B (613) finish | | |
| | 91-0197-MJ0-US32D-IP | Designer lever kit, Centro Series MJ, US32D (630) finish | | |
| | 91-0197-MN7-10B-IP | Designer lever kit, Odeon Series MN, left hand, 10B (613) finish | Each | |
| | 91-0197-MN7-US32D-IP | Designer lever kit, Odeon Series MN, left hand, US32D (630) finish | | |
| | 91-0197-MN8-10B-IP | Designer lever kit, Odeon Series MN, right hand, 10B (613) finish | | |
| | 91-0197-MN8-US32D-IP | Designer lever kit, Odeon Series MN, right hand, US32D (630) finish | | |
| | 91-0197-MV7-10B-IP | Designer lever kit, Odeon Series MV, left hand, 10B (613) finish | | |
| | 91-0197-MV7-US32D-IP | Designer lever kit, Odeon Series MV, left hand, US32D (630) finish | | |
| | 91-0197-MV8-10B-IP | Designer lever kit, Odeon Series MV, right hand, 10B (613) finish | | |
| | 91-0197-MV8-US32D-IP | Designer lever kit, Odeon Series MV, right hand, US32D (630) finish | | |
| | 91-0197-MW0-10B-IP | Designer lever kit, Aventura Series MW, 10B (613) finish | | |
| | 91-0197-MW0-US32D-IP | Designer lever kit, Aventura Series MW, US32D (630) finish | | |
| - | 91-0200-10B | Outside trim cover kit, 10B (613) finish | 5 1 | \$70.00 |
| 5 | 91-0200-US32D | Outside trim cover kit, US32D finish | Each | \$73.00 |
| 6 | 2206-01-121 | Standard flat strike with dust box, 2290, 121 finish | E h | LICT |
| 6 | 2206-01-630 | Standard flat strike with dust box, 2290, US32D (630) finish | Each | LIST |
| | 2101-01-121 | Standard flat strike with dust box, 2190, 121 finish | | |
| 7 | 2101-01-630 | Standard flat strike with dust box, 2190, US32D (630) finish | Fach | |
| 7 | 2101-02-121 | Standard radius strike with dust box, 2190, 121 finish | Each | LIST |
| | 2101-02-630 | Standard radius strike with dust box, 2190, US32D (630) finish | | |
| 8 | 91-0202-02-IP | Outside trim hardware kit, 2190 | Each | \$14. ⁰⁰ |
| 9 | 91-0202-01-IP | Inside trim hardware kit, 2190 | Each | \$12. ⁰⁰ |
| | 80-0180-410 | Installation instructions | | Email Only |
| NS | 80-0180-411-01 | Template — inside trim | Each | |
| | 80-0180-411-02 | Template — outside trim | | |

2190 Dual Force® Interconnected Deadbolt/Deadlatch

LIST = Refer to current pricelist NS = Not shown





10 DEADLOCKS

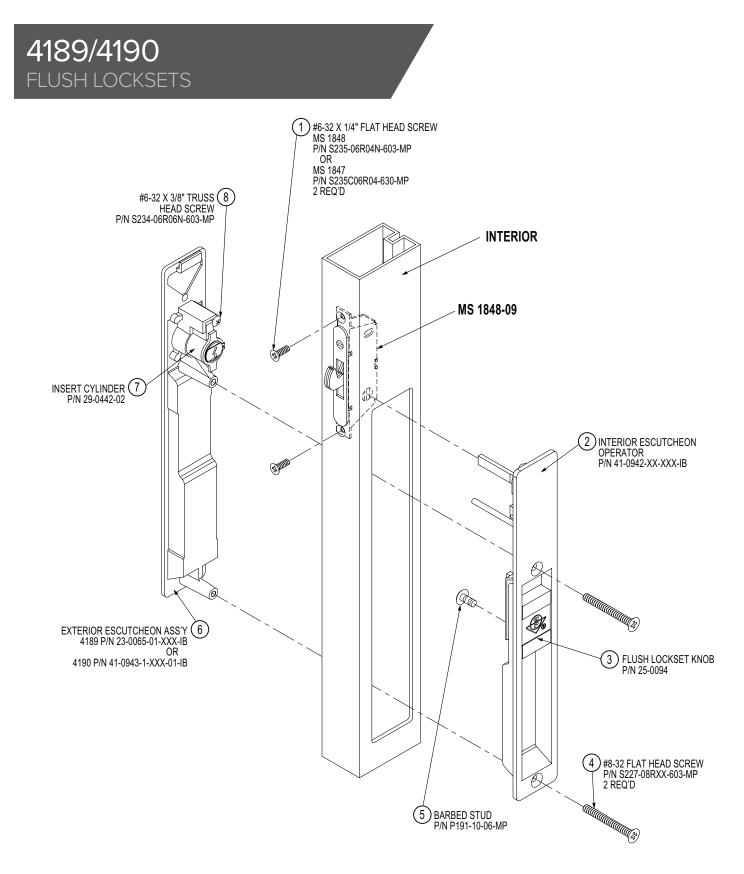
2331 HEAVY DUTY DEADLOCK

2331 Heavy Duty Deadlock

| ITEM | PART NUMBER | DESCRIPTION | UNITS PKGD | 2022 PRICE |
|------|---------------------|---|------------|------------|
| | 22-0032-121 | Strike, 121 finish | | |
| 4 | 22-0032-605 | Strike, US3 (605) finish | Fach | LIST |
| | 22-0032-625 | Strike, US26 (625) finish | Each | LIST |
| | 22-0032-626 | Strike, US26D (626) finish | | |
| 2 | S232C8-15/32-631-MP | #8-32 × 15/32" slotted set screw | Pkg. of 10 | LIST |
| | 22-0170-121 | Faceplate kit with screws, 121 finish | Each | LIST |
| 3 | 22-0170-605 | Faceplate kit with screws, US3 (605) finish | | |
| | 22-0170-626 | Faceplate kit with screws, US26D (626) finish | | |
| 4 | S235B06R03-605-MP | #6-32 × 3/16" flat head undercut screw | Pkg. of 10 | LIST |
| | 4066-03-130 | Mortise thumbturn, 130 finish | | |
| NS | 4066-03-313 | Mortise thumbturn, 313 finish | Each | LIST |
| | 4066-03-335 | Mortise thumbturn, 335 finish | | |

LIST = Refer to current pricelist NS = Not shown



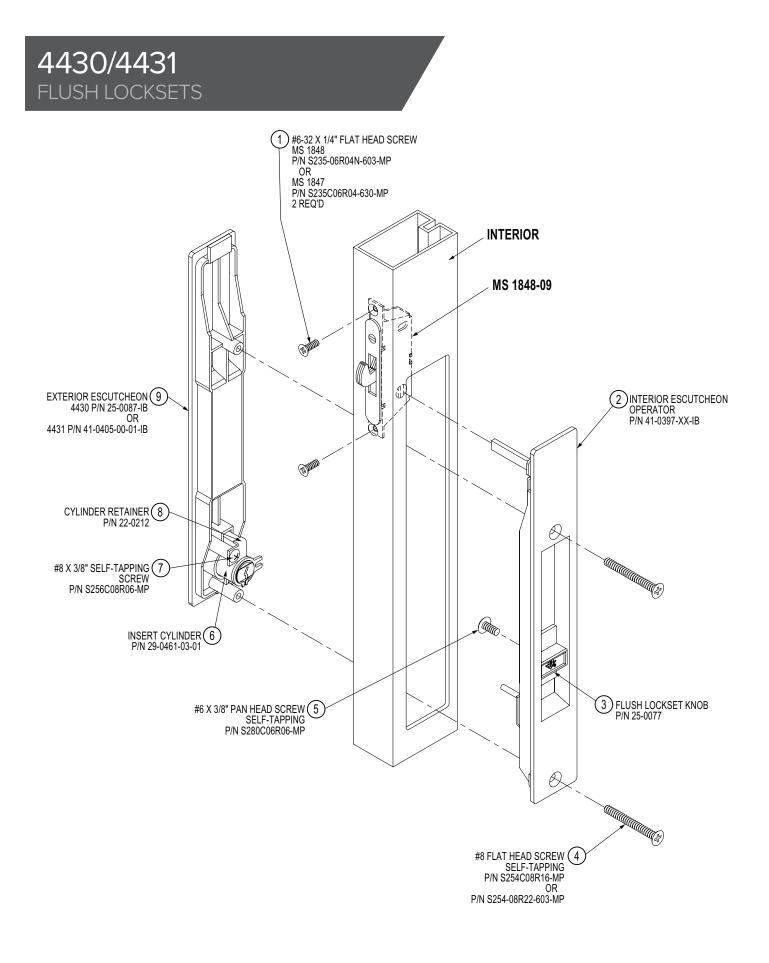


4189/4190 FLUSH LOCKSETS

4189/4190 Flush Locksets

| ITEM | PART NUMBER | DESCRIPTION | UNITS PKGD | 2022 PRICE |
|------|---------------------|--|------------|---------------------|
| 4 | S235-06R04N-603-MP | #6-32 × 1/4" flat head screw | Pkg. of 10 | \$8. ⁰⁰ |
| 1 | S235C06R04-630-MP | #6-32 \times 1/4" flat head screw | Pkg. of 10 | \$14. ⁰⁰ |
| | 41-0942-01-119-IB | Interior escutcheon operator, 4189, 1" — 1-5/8" door, 119 finish | | |
| | 41-0942-01-121-IB | Interior escutcheon operator, 4189, 1" — 1-5/8" door, 121 finish | Each | \$51. ⁰⁰ |
| | 41-0942-01-130-IB | Interior escutcheon operator, 4189, 1" $-$ 1-5/8" door, 130 finish | | |
| | 41-0942-02-119-IB | Interior escutcheon operator, 4189, 1-11/16" — 2" door | Each | \$57. ⁰⁰ |
| 2 | 41-0942-09-119-IB | Interior escutcheon operator, 4190, 1" — 1-3/8" door, 119 finish | Each | \$72. ⁰⁰ |
| | 41-0942-09-130-IB | Interior escutcheon operator, 4190, 1" — 1-3/8" door, 130 finish | Each | \$72. ⁰⁰ |
| | 41-0942-10-119-IB | Interior escutcheon operator, 4190, 1-7/16" — 1-5/8" door | Each | \$78. ⁰⁰ |
| | 41-0942-11-119-IB | Interior escutcheon operator, 4190, 1-11/16" — 2" door, 119 finish | Each | \$86.00 |
| | 41-0942-11-130-IB | Interior escutcheon operator, 4190, 1-11/16" $-$ 2" door, 130 finish | Each | \$86.00 |
| 3 | 25-0094 | Knob | Each | \$7. ⁰⁰ |
| | S227-08R12-603-MP | #8 × 3/4" flat head self-tapping screw | Pkg. of 10 | \$7. ⁰⁰ |
| 4 | S227-08R16-603-MP | #8 × 1" flat head self-tapping screw | Pkg. of 10 | \$8. ⁰⁰ |
| | S227-08R22-603-MP | #8 × 1-3/8" flat head self-tapping screw | | *8.** |
| 5 | P191-10-06-MP | Barbed stud | Pkg. of 10 | \$15. ⁰⁰ |
| | 23-0065-01-119IB | Exterior escutcheon, 4189, 4195, 119 finish | | |
| | 23-0065-01-121IB | Exterior escutcheon, 4189, 4195, 121 finish | Each | \$37. ⁰⁰ |
| 6 | 23-0065-01-130IB | Exterior escutcheon, 4189, 4195, 130 finish | | |
| | 41-0943-1-119-01-IB | Exterior escutcheon, 4190 Schlage "C", 119 finish, keyed different | | \$72. ⁰⁰ |
| | 41-0943-1-130-01-IB | Exterior escutcheon, 4190 Schlage "C", 130 finish, keyed different | Each | *72.00 |
| 7 | 29-0442-02 | Insert cylinder with 2 keys, Schlage "C" keyway, keyed different | Each | \$36.00 |
| 8 | S234-06R06N-603-MP | #6-32 × 3/8" truss head screw | Pkg. of 10 | \$11.00 |
| | 23-0066-02-119IB | Interior Escutcheon, 4195, 119 finish | | |
| NS | 23-0066-02-121IB | Interior Escutcheon, 4195, 121 finish | Each | \$36. ⁰⁰ |
| | 23-0066-02-130IB | Interior Escutcheon, 4195, 130 finish | | |

NS = Not shown



4430/4431 FLUSH LOCKSETS

4430/4431 Flush Locksets

| ITEM | PART NUMBER | DESCRIPTION | UNITS PKGD | 2022 PRICE |
|------|--------------------|--|------------|---------------------|
| 4 | S235-06R04N-603-MP | #6-32 \times 1/4" flat head screw | Pkg. of 10 | \$ 8 .00 |
| 1 | S235C06R04-630-MP | #6-32 × 1/4" flat head screw | Pkg. of 10 | \$14. ⁰⁰ |
| | 41-0397-01-IB | Interior escutcheon operator, 1" — 1-5/16" door | | |
| 2 | 41-0397-02-IB | Interior escutcheon operator, 1-3/8" — 1-5/8" door | Each | \$56. ⁰⁰ |
| | 41-0397-06-IB | Interior escutcheon operator, 1-3/4" — 2" door | | |
| 3 | 25-0077 | Knob | Each | \$7.00 |
| 4 | S254C08R16-MP | #8 × 1" flat head self-tapping screw | Pkg. of 10 | \$14. ⁰⁰ |
| 4 | S254-08R22-603-MP | #8 × 1-3/8" flat head self tapping screw | Pkg. of 10 | \$11.00 |
| 5 | S280C06R06-MP | #6 × 3/8" pan head self-tapping screw | Pkg. of 10 | \$8.00 |
| 6 | 29-0461-01-01 | Insert cylinder with 2 keys, Schlage "C" keyway, keyed different | Each | \$36.00 |
| 7 | S256C08R06-MP | #8 × 3/8" self-tapping screw | Pkg. of 10 | \$11.00 |
| 8 | 22-0212 | Cylinder retainer | Each | \$7.00 |
| 0 | 25-0087-IB | Exterior escutcheon for 4430 | Each | \$18.00 |
| 9 | 41-0405-00-01-IB | Exterior escutcheon, 4431 Schlage "C" keyway, keyed different | Each | \$56. ⁰⁰ |
| NS | 25-0088-IB | Interior Escutcheon, 4432 | Each | \$18. ⁰⁰ |
| NS | 25-0087-lb | Exterior Escutcheon, 4432 | Each | \$18. ⁰⁰ |

NS = Not shown



4300 Steel Hawk[®] ELECTRIFIED DEADLATCH

PACEPLATE KIT P/N 91-4300-01-XXX (1) ,00 Ó CAM PLUG 6 Ø 0 \bigcirc 0 L \bigcirc 0 Å 0 \bigcirc Q ¥ 8 0 0 0 P 0 (A) 0 0 0 Ø FLUSH MOUNT RADIUS STRIKE (5) 0 × × P/N 4901-02-XXX Ò 0 0 0 (4) FLUSH MOUNT FLAT STRIKE P/N 4901-01-XXX 6) 3 SHORT BOX STRIKE RADIUS P/N 4902-02-XXX

> (2) SHORT BOX STRIKE FLAT P/N 4902-01-XXX

0

0

16 DEADLATCHES

4300 Steel Hawk[®] ELECTRIFIED DEADLATCH

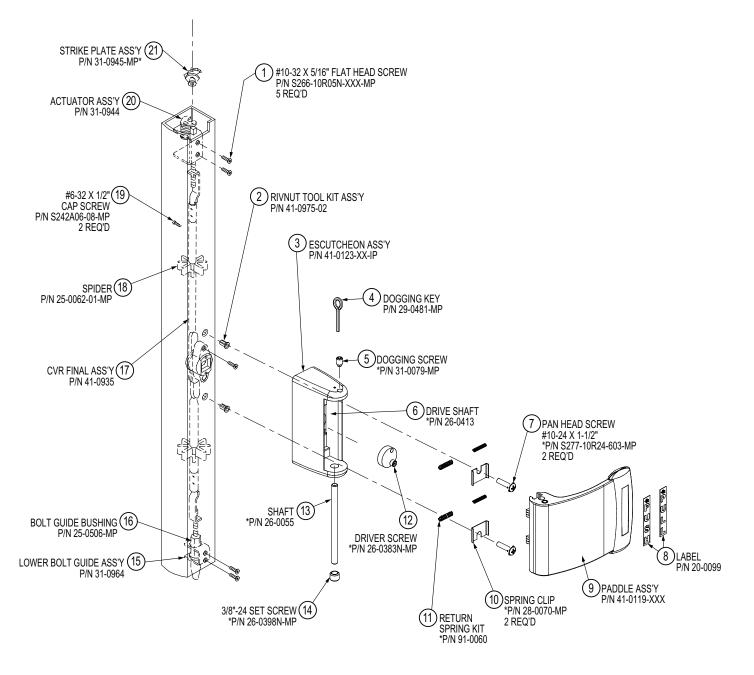
4300 Steel Hawk® Electrified Deadlatch

| ITEM | PART NUMBER | DESCRIPTION | UNITS PKGD | 2022 PRICE |
|------|----------------|--|------------|---------------------|
| | 91-4300-01-313 | Faceplate kit, 313 finish | Each | \$24. ⁰⁰ |
| 1 | 91-4300-01-335 | Faceplate kit, 335 finish | | |
| | 91-4300-01-628 | Faceplate kit, 628 finish | | |
| | 4902-01-119 | Short box strike, flat with dust box, mounting plate, 119 finish | | |
| 2 | 4902-01-121 | Short box strike, flat with dust box, mounting plate, 121 finish | Each | LIST |
| | 4902-01-630 | Short box strike, flat with dust box, mounting plate, US32D (630) finish | | |
| | 4902-02-119 | Short box strike, radius with dust box, mounting plate, 119 finish | | |
| 3 | 4902-02-121 | Short box strike, radius with dust box, mounting plate, 121 finish | Each | LIST |
| | 4902-02-630 | Short box strike, radius with dust box, mounting plate, US32D (630) finish | | |
| | 4901-01-119 | Flush mount flat strike mortised with dust box, 119 finish | Each | LIST |
| 4 | 4901-01-121 | Flush mount flat strike mortised with dust box, 121 finish | | |
| | 4901-01-630 | Flush mount flat strike mortised with dust box, US32D (630) finish | | |
| | 4901-02-119 | Flush mount radius strike mortised with dust box, 119 finish | | |
| 5 | 4901-02-121 | Flush mount radius strike mortised with dust box, 121 finish | Each | LIST |
| | 4901-02-630 | Flush mount radius strike mortised with dust box, US32D (630) finish | | |
| 6 | 4581-01 | Cam plug 1-3/4" | Each | LIST |
| | 4304-121 | Surface mount strike, 121 finish | Each | LICT |
| NS | 4304-630 | Surface mount strike, US32D (630) finish | | LIST |
| | 80-0180-421 | Installation instructions | Each | Email Only |

LIST = Refer to current pricelist NS = Not shown



4781 TWO-POINT DEADLATCH WITH PADDLE



* INCLUDED IN ESCUTCHEON ASS'Y PIN 41-0123-XX-IP OR AVAILABLE SEPERATLY

18 DEADLATCHES

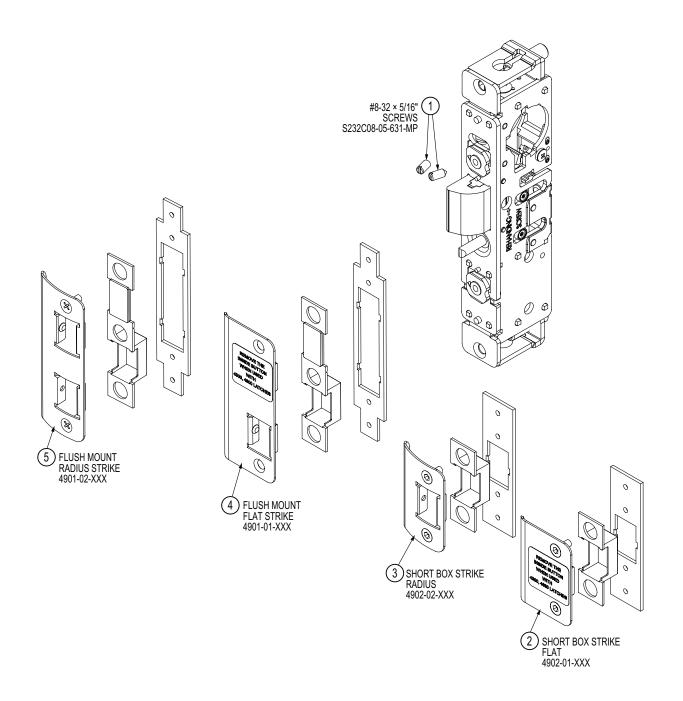
4781 TWO-POINT DEADLATCH WITH PADDLE

4781 Two-Point Deadlatch with Paddle

| ITEM | PART NUMBER | DESCRIPTION | UNITS PKGD | 2022 PRICE |
|------|--------------------|--|------------|---------------------------------|
| 4 | S266-10R05N-119-MP | #10-32 × 5/16" flat head screw, 119 finish | Pkg. of 10 | \$15.00 |
| 1 | S266-10R05N-603-MP | #10-32 × 5/16" flat head screw, 603 finish | Pkg. of 10 | \$13. ⁰⁰ |
| 2 | 41-0975-02 | Rivnut tool kit assembly | Each | \$15. ⁰⁰ |
| 3 | 41-0123-02-IP | Escutcheon assembly, "PUSH" to left, comes complete with items 13-16, 19-21, 23 below | Each | \$141. ⁰⁰ |
| 3 | 41-0123-04-IP | Escutcheon assembly, "PUSH" to right, comes complete with items 13-16, 19-21, 23 below | EdCII | *141.** |
| 4 | 29-0481-MP | Dogging key | Pkg. of 10 | \$37. ⁰⁰ |
| 5 | 31-0079-MP | Dogging screw | Pkg. of 10 | \$33. ⁰⁰ |
| 6 | 26-0413 | Drive shaft | Each | \$15. ⁰⁰ |
| 7 | S277-10R24-603-MP | #10-24 × 1-1/2" pan head screw | Pkg. of 10 | \$12. ⁰⁰ |
| 8 | 20-0099 | "PUSH" & "PULL" indicator label | Each | \$7.00 |
| | 41-0119-313 | Paddle assembly, 313 finish | | |
| 9 | 41-0119-335 | Paddle assembly, 335 finish | Each | \$72. ⁰⁰ |
| | 41-0119-628 | Paddle assembly, 628 finish | | |
| 10 | 28-0070-MP | Spring clip | Pkg. of 10 | \$8.00 |
| 11 | 91-0060 | Return spring kit, includes all four springs | Pkg. of 4 | \$11. ⁰⁰ |
| 12 | 26-0383N-MP | Driver screw | Pkg. of 10 | \$86.00 |
| 13 | 26-0055 | Shaft | Each | \$7.00 |
| 14 | 26-0398N-MP | 3/8"-24 set screw | Pkg. of 10 | \$32. ⁰⁰ |
| 15 | 31-0964 | Lower bolt guide assembly | Each | \$11. ⁰⁰ |
| 16 | 25-0506-MP | Bolt guide bushing | Pkg. of 10 | \$11. ⁰⁰ |
| 17 | 41-0935 | CVR final assembly, complete with bolts | Each | \$197. ⁰⁰ |
| 18 | 25-0062-01-MP | Spider | Pkg. of 10 | ^{\$} 25. ⁰⁰ |
| 19 | S242A06-08-MP | $#6-32 \times 1/2$ " cap screw, rod piercing | Pkg. of 10 | \$14. ⁰⁰ |
| 20 | 31-0944 | Actuator, top assembly | Each | \$40.00 |
| 21 | 31-0945 | Strike plate assembly | Each | ^{\$} 25. ⁰⁰ |
| | 31-0945-MP | Strike plate assembly multipack | Pkg. of 10 | \$235. ⁰⁰ |
| NS | 80-0180-128 | Instruction sheet, 4781 | Each | Email Only |
| 0.0 | 80-0180-133 | Dogging instruction sheet, 4781 | EdCII | Email Offly |

NS = Not shown

4900 HEAVY DUTY DEADLATCH



20 DEADLATCHES

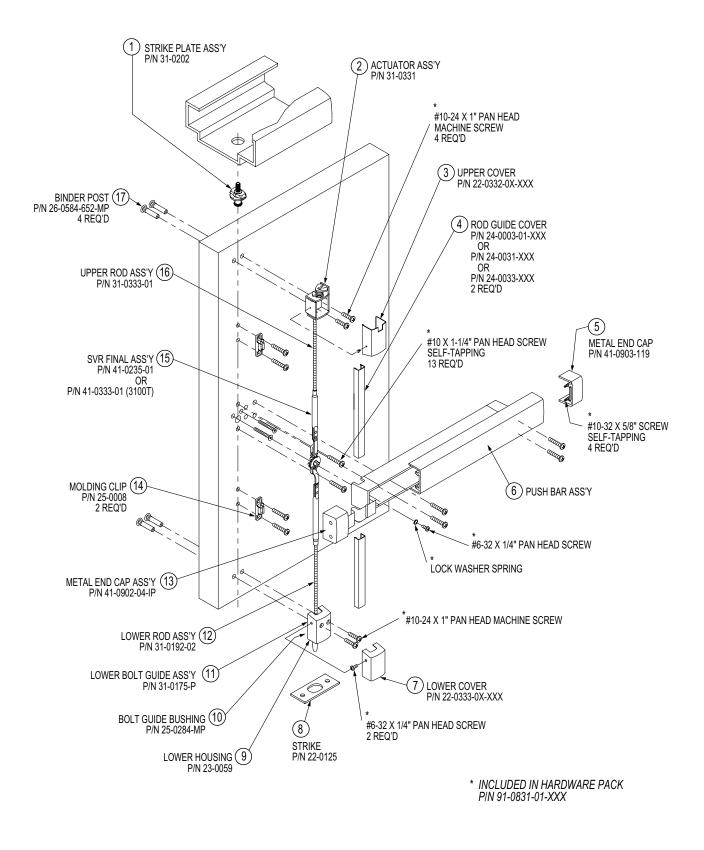
| 4900 Heavy | Duty Deadlatch |
|------------|----------------|
|------------|----------------|

| ITEM | PART NUMBER | DESCRIPTION | UNITS PKGD | 2022 PRICE |
|------|-------------------|--|------------|---------------------|
| 1 | S232C08-05-631-MP | #8-32 × 5/16" slotted head screw for 31/32" backset | Pkg. of 10 | \$13. ⁰⁰ |
| | 4902-01-119 | Short box strike, flat with dust box, mounting plate, 119 finish | | |
| 2 | 4902-01-121 | Short box strike, flat with dust box, mounting plate, 121 finish | Each | LIST |
| | 4902-01-630 | Short box strike, flat with dust box, mounting plate, US32D (630) finish | | |
| | 4902-02-119 | Short box strike, radius with dust box, mounting plate, 119 finish | | |
| 3 | 4902-02-121 | Short box strike, radius with dust box, mounting plate, 121 finish | Each | LIST |
| | 4902-02-630 | Short box strike, radius with dust box, mounting plate, US32D (630) finish | | |
| | 4901-01-119 | Flush mount flat strike mortised with dust box, 119 finish | | |
| 4 | 4901-01-121 | Flush mount flat strike mortised with dust box, 121 finish | Each | LIST |
| | 4901-01-630 | Flush mount flat strike mortised with dust box, US32D (630) finish | | |
| | 4901-02-119 | Flush mount radius strike mortised with dust box, 119 finish | | |
| 5 | 4901-02-121 | Flush mount radius strike mortised with dust box, 121 finish | Each | LIST |
| | 4901-02-630 | Flush mount radius strike mortised with dust box, US32D (630) finish | | |
| | 4506-02-630 | Strike for use with 4920AN | Each | LIST |
| NS | 91-4900-01-628 | Loose parts kit, 4900 | Fach | \$30. ⁰⁰ |
| | 91-4920-02-628 | Loose parts kit, 4920AN | Each | 50.55 |

LIST = Refer to current pricelist NS = Not shown



3100 Series SURFACE VERTICAL ROD EXIT DEVICE



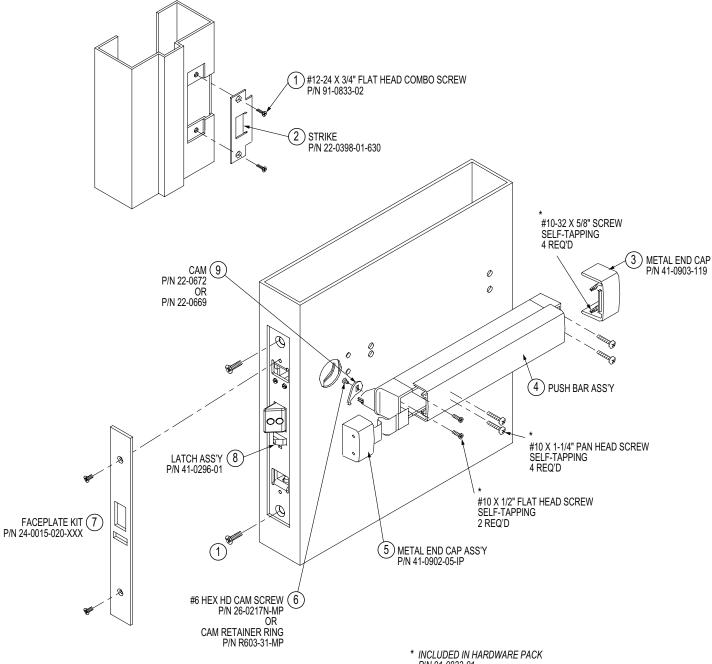
3100 Series SURFACE VERTICAL ROD EXIT DEVICE

3100 Series Surface Vertical Rod Exit Device (Including 3100T)

| ITEM | PART NUMBER | DESCRIPTION | UNITS PKGD | 2022 PRICE |
|------|---|--|------------|---------------------------------|
| 1 | 31-0202 | Strike plate assembly | Each | \$37. ⁰⁰ |
| 2 | 31-0331 | Actuator assembly | Each | \$57. ⁰⁰ |
| | 22-0332-01-313 | Upper cover, 313 finish | | |
| | 22-0332-01-335 | Upper cover, 335 finish | Each | \$36. ⁰⁰ |
| | 22-0332-01-628 | Upper cover, 628 finish | | |
| 3 | 22-0332-02-605 | Upper cover, US3 (605) finish | Each | \$78. ⁰⁰ |
| | 22-0332-02-606 | Upper cover, US4 (606) finish | Each | ^{\$} 87. ⁰⁰ |
| | 22-0332-04-629 | Upper cover, US32 (629) finish | Each | \$72. ⁰⁰ |
| | 22-0332-04-630 | Upper cover, US32D (630) finish | Each | \$65. ⁰⁰ |
| | 24-0003-01-313 | Rod guide cover, 313 finish | | |
| | 24-0003-01-335 | Rod guide cover, 335 finish | Each | \$78. ⁰⁰ |
| | 24-0003-01-628 | Rod guide cover, 628 finish | | |
| 4 | 24-0031-605 | Rod guide cover, US3 (605) finish | Fach | \$235. ⁰⁰ |
| | 24-0031-606 | Rod guide cover, US4 (606) finish | Each | *235.** |
| | 24-0033-629 | Rod guide cover, US32 (629) finish | Each | \$128. ⁰⁰ |
| | 24-0033-630 | Rod guide cover, US32D (630) finish | EdCII | 120. |
| 5 | 41-0903-119 | End cap assembly, hinge end — metal | Each | \$26. ⁰⁰ |
| | 3100 Push Bar | Push bar assembly: order by exit device Series (3100), door | Each | \$163. ⁰⁰ |
| | — 313, 335, 628 finish | opening width and 313, 335, or 628 finish | 2000 | |
| 6 | 3100 Push Bar — 630 finish | Push bar assembly: order by exit device Series (3100), door opening width and US32D (630) finish | Each | \$433. ⁰⁰ |
| | 3100 Push Bar — 605, 606, 629 finish | Push bar assembly: order by exit device Series (3100), door opening width, and US3 (605), US4 (606), US32 (629) finishes | Each | \$490. ⁰⁰ |
| | 22-0333-01-313 | Lower cover, 313 finish | Each | \$36.00 |
| | 22-0333-01-628 | Lower cover, 628 finish | Each | *30.** |
| 7 | 22-0333-02-605 | Lower cover, US3 (605) finish | | \$73.00 |
| / | 22-0333-02-606 | Lower cover, US4 (606) finish | Each | |
| | 22-0333-04-629 | Lower cover, US32 (629) finish | EdCII | *75.** |
| | 22-0333-04-630 | Lower cover, US32D (630) finish | | |
| 8 | 22-0125 | Strike (ANSI) | Each | \$25. ⁰⁰ |
| 9 | 23-0059 | Lower housing | Each | \$229. ⁰⁰ |
| 10 | 25-0284-MP | Bolt guide bushing | Pkg. of 10 | \$11. ⁰⁰ |
| 11 | 31-0175-P | Lower bolt guide assembly | Each | \$21. ⁰⁰ |
| 12 | 31-0192-02 | Lower rod assembly | Each | \$44. ⁰⁰ |
| 13 | 41-0902-04-IP | End cap assembly, nose end — metal | Each | \$32. ⁰⁰ |
| 14 | 25-0008 | Molding clip | Each | \$11. ⁰⁰ |
| 15 | 41-0235-01 | SVR final assembly, complete with rods | Each | \$281. ⁰⁰ |
| 15 | 41-0333-01 | SVR final assembly, complete with rod for top rod devices | Each | \$216. ⁰⁰ |
| 16 | 31-0333-01 | Upper rod assembly | Each | \$72. ⁰⁰ |
| 17 | 26-0584-652-MP | Binder post with screws | 2-Pack | \$28. ⁰⁰ |
| | 91-0831-01-335 | Hardware pack for 313, 335 finishes | Each | \$14. ⁰⁰ |
| * | 91-0831-01-605 | Hardware pack for US3 (605), US4 (606) finishes | Each | \$22. ⁰⁰ |
| | 91-0831-01-630 | Hardware pack for 628, US32 (629), US32D (630) finishes | Each | \$12. ⁰⁰ |
| | 80-0180-86-01 | Template, 3100 | | |
| NS | 80-0180-81 | Installation sheet, 3100 | | Email Ort |
| | 80-0180-481 | Top rod, metal door installation sheet, 3100T | Each | Email Only |
| | 80-0180-483 | Top rod, wood door installation sheet, 3100W | | |

NS = Not shown Note: Consult factory for doors over 54" above push bar centerline.





P/N 91-0833-01

3300 Series MORTISE EXIT DEVICE

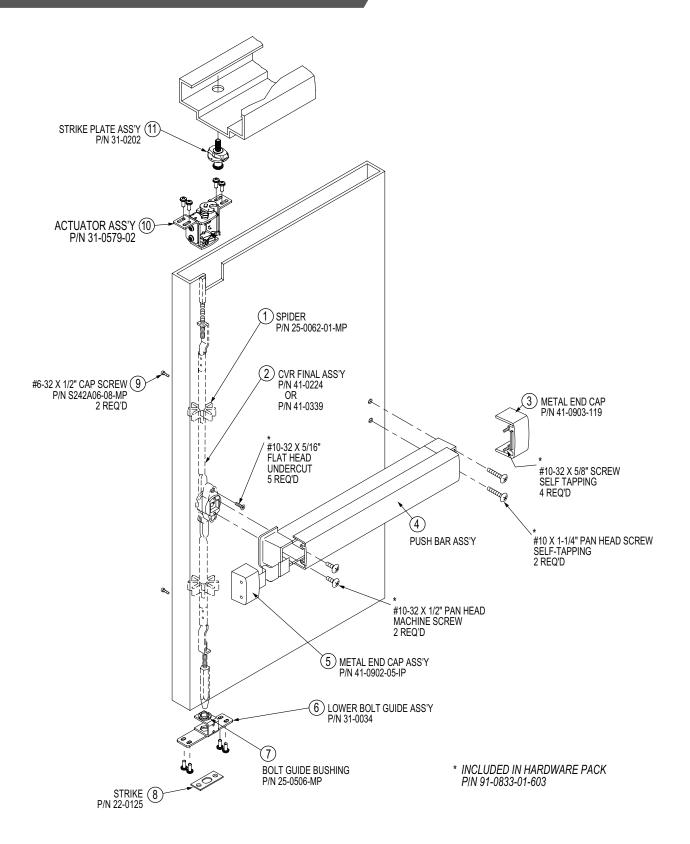
3300 Series Mortise Exit Device

| ITEM | PART NUMBER | DESCRIPTION | UNITS PKGD | 2022 PRICE |
|------|---|---|--------------------|-----------------------------|
| 1 | 91-0833-02 | #12-24 × 3/4" flat head combo screw | Each | \$ 8 . ⁰⁰ |
| 2 | 22-0398-01-630 | Strike plate | Each | \$32.00 |
| 3 | 41-0903-119 | End cap assembly, hinge end — metal | Each | \$26. ⁰⁰ |
| | 3300 Push Bar — 313, 335, 628 finish | Push bar assembly: order by exit device Series (3300), door opening width and 313, 335, or 628 finish | Each | \$163. ⁰⁰ |
| 4 | 3300 Push Bar — 630 finish | Push bar assembly: order by exit device Series (3300), door opening width and US32D (630) finish | Each | \$433.00 |
| | 3300 Push Bar — 605, 606, 629 finish | Push bar assembly: order by exit device Series (3300), door opening width and US3 (605), US4 (606), US32 (629) finishes | Each | \$490. ⁰⁰ |
| 5 | 41-0902-05-IP | End cap assembly, nose end — metal | Each | \$32. ⁰⁰ |
| 6 | 26-0217N-MP | #6 hex head cam screw | Pkg. of 10 \$18.00 | \$40.00 |
| 0 | R603-31-MP | Cam retainer ring (past production) | | 18.55 |
| 7 | 24-0015-020-335 | Faceplate kit with screws, 335 finish | Pkg. of 10 Each | LIST |
| / | 24-0015-020-628 | Faceplate kit with screws, 628 finish | EdCII | LIST |
| 8 | 41-0296-01 | Latch assembly (LHR) | Each | \$517. ⁰⁰ |
| 0 | 41-0296-02 | Latch assembly (RHR) | EdCII | *517.** |
| 9 | 22-0672 | Cam (latchbolt retract), screw attachment | Each | \$7. ⁰⁰ |
| 9 | 22-0669 | Cam (latchbolt retract), retainer clip attachment | Each | \$8.00 |
| * | 91-0833-01 | Hardware pack | Each | \$12. ⁰⁰ |
| | 80-0180-122-01 | Device template, 3300 | | |
| NS | 80-0180-122-02 | Strike template, 3300 | Each | Email Only |
| | 80-0180-83 | Installation sheet, 3300 | | |

 ${\sf LIST} = {\sf Refer} \ {\sf to} \ {\sf current} \ {\sf pricelist} \quad {\sf NS} = {\sf Not} \ {\sf shown}$



3600 Series Concealed Vertical <u>Rod</u>

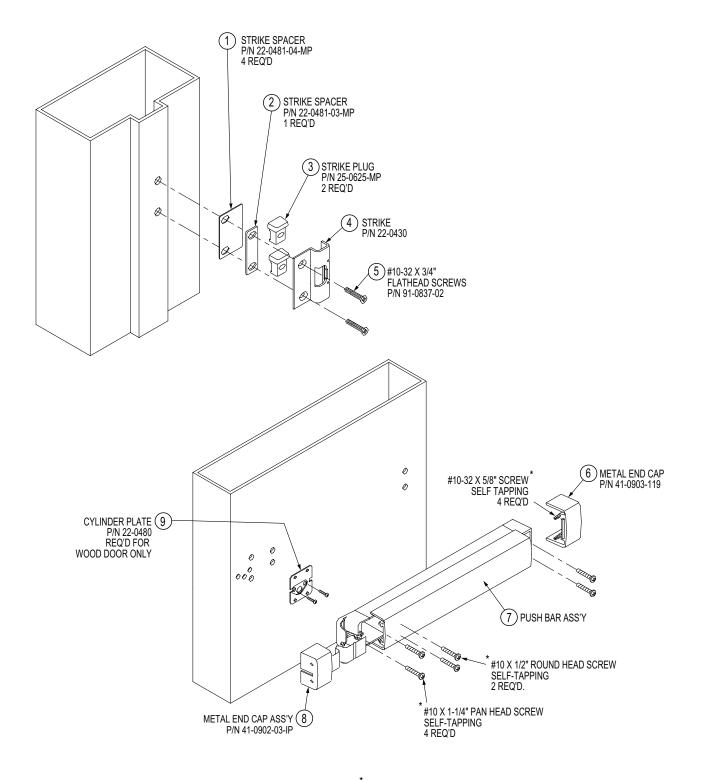


3600 Series CONCEALED VERTICAL ROD

3600 Series Metal Door Concealed Vertical Rod (Including 3600T)

| ITEM | PART NUMBER | DESCRIPTION | UNITS PKGD | 2022 PRICE |
|------|---|---|------------|----------------------|
| 1 | 25-0062-01-MP | Spider | Pkg. of 10 | \$25.00 |
| 2 | 41-0224 | CVR final assembly, complete with bolts | Each | \$183. ⁰⁰ |
| 2 | 41-0339 | CVR final assembly, complete with bolt for top rod devices | Each | \$204. ⁰⁰ |
| 3 | 41-0903-119 | End cap assembly, hinge end — metal | Each | \$26. ⁰⁰ |
| | 3600 Push Bar — 313, 335, 628 finish | Push bar assembly: order by exit device Series (3600), door opening width and 313, 335, or 628 finish | Each | \$163. ⁰⁰ |
| 4 | 3600 Push Bar — 630 finish | Push bar assembly: order by exit device Series (3600), door opening width and US32D (630) finish | Each | \$433.00 |
| | 3600 Push Bar — 605, 606, 629 finish | Push bar assembly: order by exit device Series (3600), door opening width and US3 (605), US4 (606), US32 (629) finishes | Each | \$490. ⁰⁰ |
| 5 | 41-0902-05-IP | End cap assembly, nose end — metal | Each | \$32. ⁰⁰ |
| 6 | 31-0034 | Lower bolt guide assembly | Each | \$13. ⁰⁰ |
| 7 | 25-0506-MP | Bolt guide bushing | Pkg. of 10 | \$11. ⁰⁰ |
| 8 | 22-0125 | Strike (ANSI) | Each | \$25. ⁰⁰ |
| 9 | S242A06-08-MP | #6-32 × 1/2" cap screw, rod piercing | Pkg. of 10 | \$14. ⁰⁰ |
| 10 | 31-0579-02 | Top actuator assembly | Each | \$128. ⁰⁰ |
| 11 | 31-0202 | Strike plate assembly | Each | \$37. ⁰⁰ |
| * | 91-0836-01-603 | Hardware pack | Each | \$17. ⁰⁰ |
| | 80-0180-87-01 | Exit device template, 3600 | | |
| | 80-0180-87-02 | Strike template, 3600 | | |
| | 80-0180-487-01 | Exit device template, 3600T | Fach | Email Orbi |
| NS | 80-0180-487-02 | Strike template, 3600T | Each | Email Only |
| | 80-0180-84 | Installation sheet, 3600 | | |
| | 80-0180-486 | Installation sheet, 3600T | | |

NS = Not shown



INCLUDED IN HARDWARE PACK PIN 91-0837-01

3700 Series RIM EXIT DEVICE

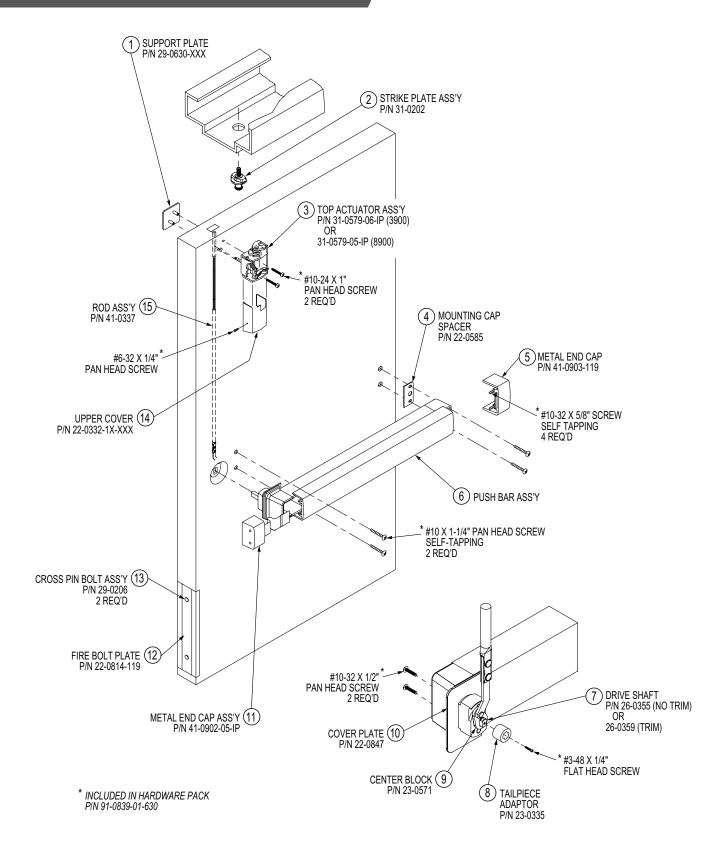
3700 Series Rim Exit Device

| ITEM | PART NUMBER | DESCRIPTION | UNITS PKGD | 2022 PRICE |
|------|---|---|------------|----------------------|
| 1 | 22-0481-04-MP | Strike spacer | Pkg. of 10 | \$26. ⁰⁰ |
| 2 | 22-0481-03-MP | Strike spacer | Pkg. of 10 | \$26. ⁰⁰ |
| 3 | 25-0625-MP | Strike plug | Pkg. Of 2 | \$14. ⁰⁰ |
| 4 | 22-0430 | Strike | Each | \$13. ⁰⁰ |
| 5 | 91-0837-02 | #10-32 × 3/4" flat head screws | Pkg. of 2 | \$ 8. 00 |
| 6 | 41-0903-119 | End cap assembly, hinge end — metal | Each | \$26. ⁰⁰ |
| | 3700 Push Bar — 313, 335, 628 finish | Push bar assembly: order by exit device Series (3700), door opening width and 313, 335, or 628 finish | Each | \$163. ⁰⁰ |
| 7 | 3700 Push Bar — 630 finish | Push bar assembly: order by exit device Series (3700), door opening width and US32D (630) finish | Each | \$433. ⁰⁰ |
| | 3700 Push Bar — 605, 606, 629 finish | Push bar assembly: order by exit device Series (3700), door opening width and US3 (605), US4 (606), US32 (629) finishes | Each | \$490. ⁰⁰ |
| 8 | 41-0902-03-IP | End cap assembly, latch end — metal | Each | \$32.00 |
| 9 | 22-0480 | Cylinder plate for wood door applications | Each | \$14. ⁰⁰ |
| * | 91-0837-01 | Hardware pack | Each | \$8.00 |
| | 80-0180-124-01 | Device template, 3700 | | |
| NS | 80-0180-124-02 | Strike template, 3700 | Each | Email Only |
| | 80-0180-85 | Installation sheet, 3700 | | |

NS = Not shown



3900/8900 Series SURFACE CONCEALED VERTICAL ROD



3900/8900 Series SURFACE CONCEALED VERTICAL ROD

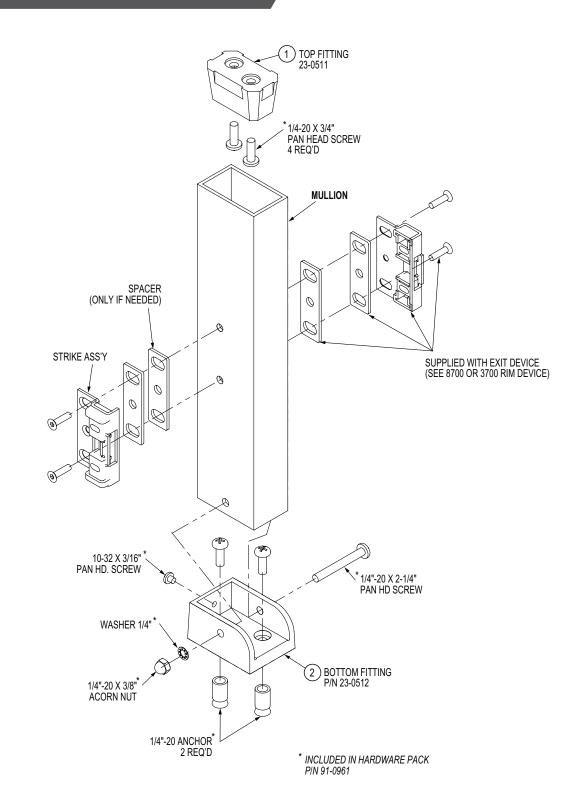
3900/8900 Series Wood Door Surface Concealed Vertical Rod

| ITEM | PART NUMBER | DESCRIPTION | UNITS PKGD | 2022 PRICE |
|------|---|--|------------|------------------------------|
| | 29-0630-121 | Support plate, 121 finish | Each | \$ 92 .00 |
| 1 | 29-0630-626 | Support plate, US26D (626) finish | Each | \$105. ⁰⁰ |
| 2 | 31-0202 | Strike plate assembly | Each | \$37. ⁰⁰ |
| 3 | 31-0579-06 | Top actuator assembly, 3900 | Each | \$163. ⁰⁰ |
| 3 | 31-0579-05 | Top actuator assembly, 8900 | Each | \$147. ⁰⁰ |
| 4 | 22-0585 | Mounting cap spacer | Each | \$8.00 |
| 5 | 41-0903-119 | End cap assembly, hinge end — metal | Each | \$26. ⁰⁰ |
| | 3900 Push Bar — 313, 335, 628 finish | Push bar assembly: order by exit device Series (3900/8900), door opening width and 313, 335, or 628 finish | Each | \$163. ⁰⁰ |
| 6 | 3900 Push Bar — 630 finish | Push bar assembly: order by exit device Series (3900/8900), door opening width and US32D (630) finish | Each | \$433. ⁰⁰ |
| | 3900 Push Bar — 605, 606, 629 finish | Push bar assembly: order by exit device Series (3900/8900), door opening width and and US3 (605), US4 (606), US32 (629) finishes | Each | \$490. ⁰⁰ |
| - | 26-0355 | Drive shaft (no trim) | E h | \$52. ⁰⁰ |
| 7 | 26-0359 | Drive shaft (trim) | Each | |
| 8 | 23-0335 | Tailpiece adapter | Each | \$ 9 .00 |
| 9 | 23-0571 | Center block | Each | \$30. ⁰⁰ |
| 10 | 22-0847 | Cover plate | Each | \$8.00 |
| 11 | 41-0902-05-IP | End cap assembly, nose end — metal | Each | \$32. ⁰⁰ |
| 12 | 22-0814-119 | Fire bolt plate | Each | \$57. ⁰⁰ |
| 13 | 29-0206 | Cross pin bolt assembly | Each | \$ 87 . ⁰⁰ |
| | 22-0332-11-313 | Upper cover, 313 finish | | |
| | 22-0332-11-335 | Upper cover, 335 finish | Each | \$59. ⁰⁰ |
| 14 | 22-0332-11-628 | Upper cover, 628 finish | | |
| | 22-0332-14-629 | Upper cover, US32 (629) finish | Each | \$92.00 |
| | 22-0332-14-630 | Upper cover, US32D (630) finish | EdCII | ·92.·· |
| 15 | 41-0337 | Rod assembly | Each | \$109. ⁰⁰ |
| * | 91-0839-01-630 | Hardware pack | Each | \$22. ⁰⁰ |
| | 80-0180-392 | Door template, 3900/8900 | | |
| NS | 80-0180-390 | Installation sheet, 3900/8900 | Each | Email Only |
| | 80-0180-86-02 | Frame template, 3900/8900 | | |

NS = Not shown Note: Consult factory for doors over 54" above push bar centerline.



3889 MULLION

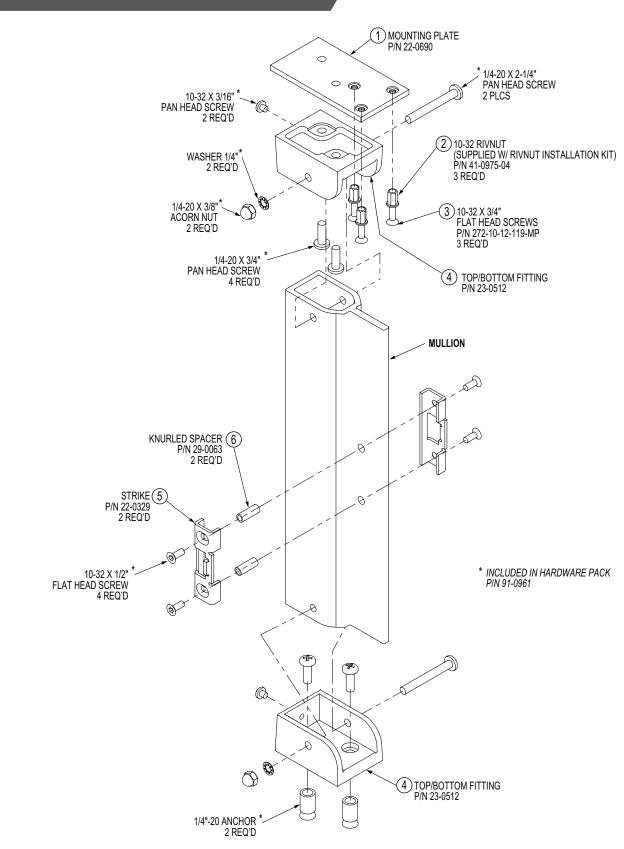


3889 Removable Mullion for Hollow Metal or Wood Doors

| ITEM | PART NUMBER | DESCRIPTION | UNITS PKGD | 2022 PRICE |
|------|-------------|----------------|------------|----------------------|
| 1 | 23-0511 | Top fitting | Each | \$105. ⁰⁰ |
| 2 | 23-0512 | Bottom fitting | Each | \$109. ⁰⁰ |
| NS | 91-0961 | Hardware pack | Each | \$17. ⁰⁰ |

NS = Not shown



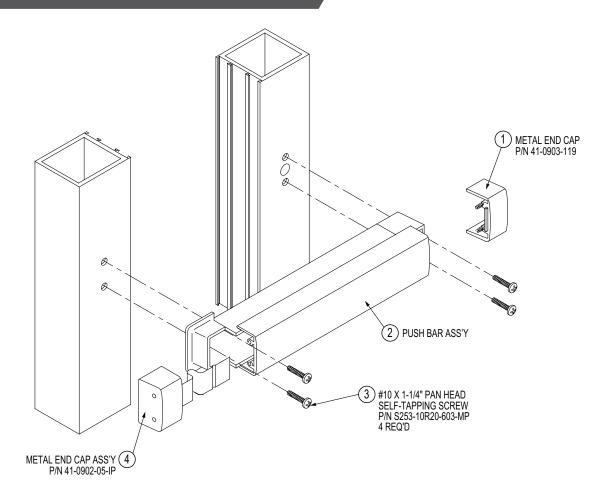


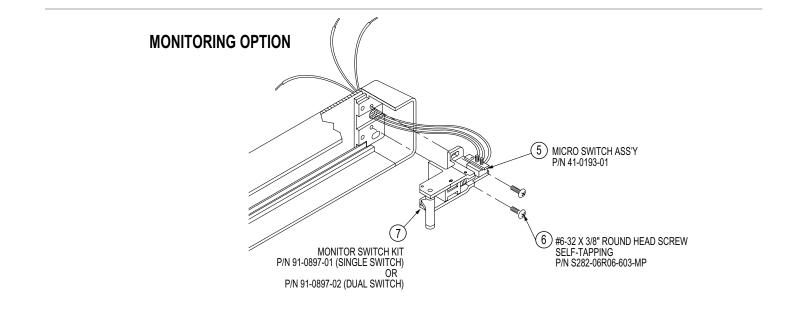
3890 Removable Mullion for Aluminum Doors

| ITEM | PART NUMBER | DESCRIPTION | UNITS PKGD | 2022 PRICE |
|------|-------------------|-------------------------------|------------|----------------------|
| 1 | 22-0690 | Mounting plate | Each | \$78. ⁰⁰ |
| 2 | 41-0975-04 | Rivnut tool kit assembly | Each | \$17. ⁰⁰ |
| 3 | S272-10-12-119-MP | #10-32 × 3/4" flat head screw | Pkg. of 10 | \$11. ⁰⁰ |
| 4 | 23-0512 | Bottom fitting | Each | \$109. ⁰⁰ |
| 5 | 22-0329 | Strike | Each | \$20.00 |
| 6 | 29-0063 | Knurled spacer | Each | \$30.00 |
| NS | 91-0961 | Hardware pack | Each | \$17. ⁰⁰ |

NS = Not shown







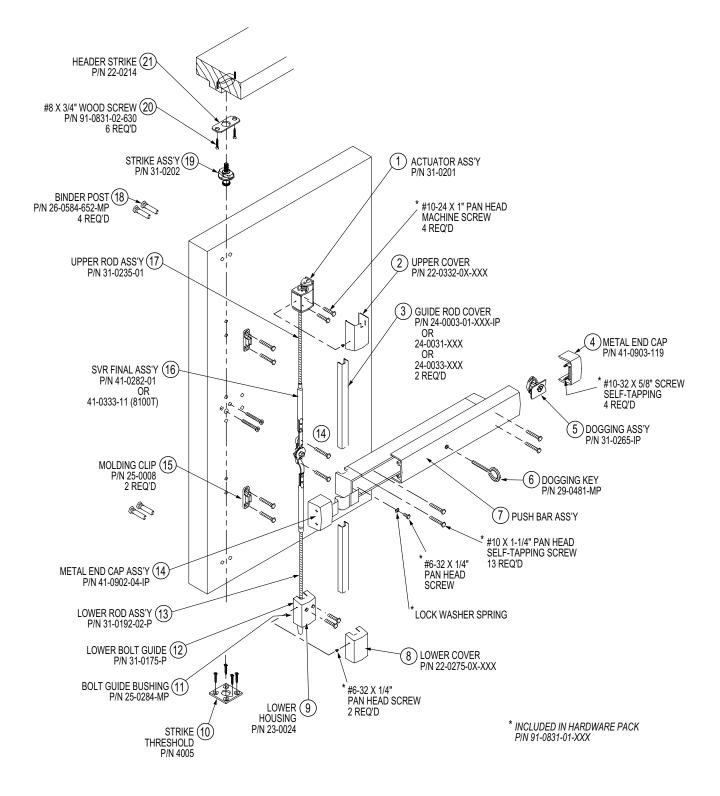
8099/8099M DUMMY PUSHBAR

8099/8099M Dummy Pushbar

| ITEM | PART NUMBER | DESCRIPTION | UNITS PKGD | 2022 PRICE |
|------|---|--|------------|----------------------|
| 1 | 41-0903-119 | End cap assembly, hinge end — metal | Each | \$26. ⁰⁰ |
| | 8099 Push Bar — 313, 335, 628 finish | Push bar assembly: order by exit device Series (8099M only), door opening width and 313, 335, or 628 finish | Each | \$163.00 |
| 2 | 8099 Push Bar — 630 finish | Push bar assembly: order by exit device Series (8099M only), door opening width and US32D (630) finish | Each | \$433. ⁰⁰ |
| | 8099 Push Bar — 605, 606, 629 finish | Push bar assembly: order by exit device Series (8099M only), door opening widthand US3 (605), US4 (606), US32 (629) finishes | Each | \$490. ⁰⁰ |
| 3 | S253-10R20-603-MP | #10 × 1-1/4" pan head self-tapping screw | Pkg. of 10 | \$11.00 |
| 4 | 41-0902-05-IP | End cap assembly, nose end — metal | Each | \$32.00 |
| 5 | 41-0193-01 | Microswitch assembly with wires | Each | \$84. ⁰⁰ |
| 6 | S282-06R06-603-MP | #6-32 × 3/8" round head self-tapping screw | Pkg. of 10 | \$11. ⁰⁰ |
| 7 | 91-0897-01 | Single switch monitor kit (includes: monitor switch assembly, screws, wire nuts and installation instructions) | – Each | LIST |
| / | 91-0897-02 | Dual switches monitor kit (includes: monitor switch assembly, screws, wire nuts and installation instructions) | EdCII | LIST |
| | 80-0180-050 | Installation sheet 8099 | | |
| NC | 80-0180-250 | Installation sheet 8099M | Each | Email Only |
| NS | 80-0180-148 | Wiring instruction sheet, 8099M | | |
| | S292-10R10-603-MP | #10-32 × 5/8" self-tapping screw for end cap | Pkg. of 10 | \$12. ⁰⁰ |

 $\mathsf{LIST}=\mathsf{Refer}\ \mathsf{to}\ \mathsf{current}\ \mathsf{pricelist}\quad \mathsf{NS}=\mathsf{Not}\ \mathsf{shown}$





EXIT DEVICES

38

8100 Series SURFACE VERTICAL ROD

8100 Series Surface Vertical Rod Exit Device

| ITEM | PART NUMBER | DESCRIPTION | UNITS PKGD | 2022 PRICE |
|------|---|---|--------------|----------------------|
| 1 | 31-0201 | Actuator assembly | Each | \$48. ⁰⁰ |
| | 22-0332-01-313 | Upper cover, 313 finish | | |
| | 22-0332-01-335 | Upper cover, 335 finish | Each | \$36.00 |
| | 22-0332-01-628 | Upper cover, 628 finish | - | |
| 2 | 22-0332-02-605 | Upper cover, US3 (605) finish | Each | \$78. ⁰⁰ |
| | 22-0332-02-606 | Upper cover, US4 (606) finish | Each | \$87.00 |
| | 22-0332-04-629 | Upper cover, US32 (629) finish | Each | \$72. ⁰⁰ |
| | 22-0332-04-630 | Upper cover, US32D (630) finish | Each | \$65. ⁰⁰ |
| | 24-0003-01-313-IP | Rod guide cover, 313 finish | | |
| | 24-0003-01-335-IP | Rod guide cover, 335 finish | Each | \$78. ⁰⁰ |
| | 24-0003-01-628-IP | Rod guide cover, 628 finish | - | |
| 3 | 24-0031-605 | Rod guide cover, US3 (605) finish | | faar 00 |
| | 24-0031-606 | Rod guide cover, US4 (606) finish | Each | \$235. ⁰⁰ |
| | 24-0033-629 | Rod guide cover, US32 (629) finish | | \$100 00 |
| | 24-0033-630 | Rod guide cover, US32D (630) finish | Each | \$128. ⁰⁰ |
| 4 | 41-0903-119 | End cap assembly, hinge end — metal | Each | \$26. ⁰⁰ |
| 5 | 31-0265-IP | Dogging assembly, complete | Each | \$24. ⁰⁰ |
| 6 | 29-0481-MP | Dogging key | Pkg. of 10 | \$37.00 |
| | 8100 Push Bar — 313, 335, 628 finish | Push bar assembly: order by exit device Series (8100), door opening width and 313, 335, or 628 finish | Each | \$163. ⁰⁰ |
| 7 | 8100 Push Bar — 630 finish | Push bar assembly: order by exit device Series (8100), door opening width and US32D (630) finish | Each | \$433. ⁰⁰ |
| | 8100 Push Bar — 605, 606, 629 finish | Push bar assembly: order by exit device Series (8100), door opening width and US3 (605), US4 (606), US32 (629) finishes | Each | \$490. ⁰⁰ |
| | 22-0275-01-313 | Lower cover, 313 finish | | \$36.00 |
| | 22-0275-01-335 | Lower cover, 335 finish | Each | |
| | 22-0275-01-628 | Lower cover, 628 finish | | |
| 8 | 22-0275-02-605 | Lower cover, US3 (605) finish | | |
| | 22-0275-02-606 | Lower cover, US4 (606) finish | Each | \$78. ⁰⁰ |
| | 22-0275-04-629 | Lower cover, US32 (629) finish | | |
| | 22-0275-04-630 | Lower cover, US32D (630) finish | Each Each | \$65. ⁰⁰ |
| 9 | 23-0024 | Lower housing | Each | \$36. ⁰⁰ |
| 10 | 4005 | Strike for 4015 Threshold Bolt | Each | LIST |
| 11 | 25-0284-MP | Bolt guide bushing | Pkg. of 10 | \$11. ⁰⁰ |
| 12 | 31-0175-P | Lower bolt guide assembly | Each | \$21.00 |
| 13 | 31-0192-02-P | Lower rod assembly | Each | \$44. ⁰⁰ |
| 14 | 41-0902-04-IP | End cap assembly, nose end — metal | Each | \$32. ⁰⁰ |
| 15 | 25-0008 | Molding clip | Each | \$11. ⁰⁰ |
| | 41-0282-01 | SVR final assembly, complete with rods | Each | \$259. ⁰⁰ |
| 16 | 41-0333-11 | SVR final assembly, top rod | Each | \$177. ⁰⁰ |
| 17 | 31-0235-01 | Upper rod assembly | Each | \$53. ⁰⁰ |
| 18 | 26-0584-652-MP | Binder post with screws | 2-Pack | \$28. ⁰⁰ |
| 19 | 31-0202 | Strike plate assembly | Each | \$37. ⁰⁰ |
| 20 | 91-0831-02-630 | Strike screw pack for wood frame | Pkg. of 6 | \$11. ⁰⁰ |
| 21 | 22-0214 | Header strike for wood frame | Each | \$30. ⁰⁰ |
| | 91-0831-01-335 | Hardware pack for 313, 335 finishes | Each | \$14. ⁰⁰ |
| * | 91-0831-01-605 | Hardware pack for US3 (605), US4 (606) finishes | Each | \$22. ⁰⁰ |
| | 91-0831-01-630 | Hardware pack for 628, US32 (629), US32D (630) finishes | Each | \$12.00 |
| | 80-0180-198-01 | Exit device template, 8100 | | |
| | 80-0180-198-02 | Strike template, 8100 | - | |
| NS | 80-0180-194 | Metal frame installation sheet, 8100 | Each | Email Only |
| | | | - | |

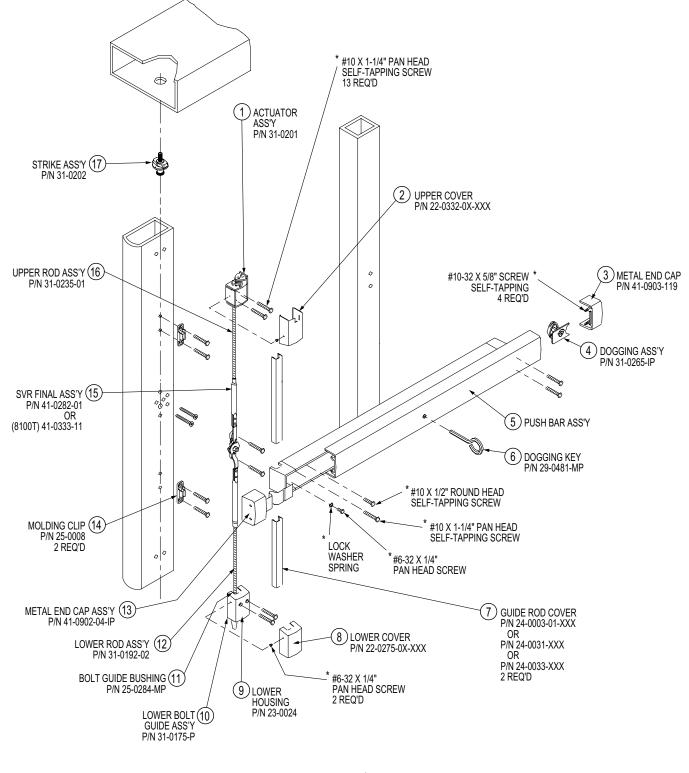
LIST = Refer to current pricelist NS = Not shown

US adamsrite.com | 800 872 3267 | customerservice.adamsrite@assaabloy.com CANADA assaabloydss.ca | 800 461 3007 | sales.dss.ca@assaabloy.com



Patent pending and/or patent www.assaabloydss.com/patents. Copyright © 2022, Hanchett Entry Systems, Inc., an ASSA ABLOY Group company. All rights reserved. Reproduction in whole or in part without the express written permission of Hanchett Entry Systems, Inc. is prohibited.

8200 Series SURFACE VERTICAL ROD



* INCLUDED IN HARDWARE PACK P/N 91-0831-01-XXX

8200 Series SURFACE VERTICAL ROD

8200 Series Narrow Stile Surface Vertical Rod

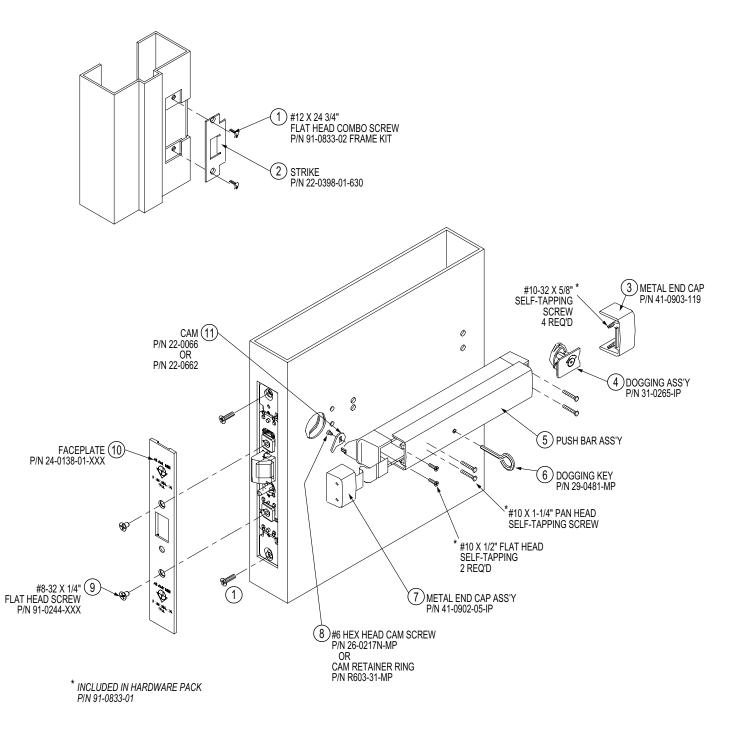
| ITEM | PART NUMBER | DESCRIPTION | UNITS PKGD | 2022 PRICE |
|------|---|---|------------|---------------------------------|
| 1 | 31-0201 | Actuator assembly | Each | \$48. ⁰⁰ |
| | 22-0332-01-313 | Upper cover, 313 finish | | \$36. ⁰⁰ |
| | 22-0332-01-335 | Upper cover, 335 finish | Each | |
| | 22-0332-01-628 | Upper cover, 628 finish | | |
| 2 | 22-0332-02-605 | Upper cover, US3 (605) finish | Each | \$78.00 |
| | 22-0332-02-606 | Upper cover, US4 (606) finish | Each | \$87.00 |
| | 22-0332-04-629 | Upper cover, US32 (629) finish | Each | \$72. ⁰⁰ |
| | 22-0332-04-630 | Upper cover, US32D (630) finish | Each | \$65. ⁰⁰ |
| 3 | 41-0903-119 | End cap assembly, hinge end — metal | Each | \$26. ⁰⁰ |
| 4 | 31-0265-IP | Dogging assembly, complete | Each | \$24. ⁰⁰ |
| | 8200 Push Bar — 313, 335, 628 finish | Push bar assembly: order by exit device Series (8200), door opening width and 313, 335, or 628 finish | Each | \$163. ⁰⁰ |
| 5 | 8200 Push Bar — 630 finish | Push bar assembly: order by exit device Series (8200), door opening width and US32D (630) finish | Each | \$433.00 |
| | 8200 Push Bar — 605, 606, 629 finish | Push bar assembly: order by exit device Series (8200), door opening width and US3 (605), US4 (606), US32 (629) finishes | Each | \$490.ºº |
| 6 | 29-0481-MP | Dogging key | Pkg. of 10 | \$37.00 |
| | 24-0003-01-313 | Rod guide cover, 313 finish | Each | ^{\$} 78. ⁰⁰ |
| | 24-0003-01-335 | Rod guide cover, 335 finish | | |
| | 24-0003-01-628 | Rod guide cover, 628 finish | | |
| 7 | 24-0031-605 | Rod guide cover, US3 (605) finish | | \$22E 00 |
| | 24-0031-606 | Rod guide cover, US4 (606) finish | Each | \$235. ⁰⁰ |
| | 24-0033-629 | Rod guide cover, US32 (629) finish | Fach | £100.00 |
| | 24-0033-630 | Rod guide cover, US32D (630) finish | Each | \$128. ⁰⁰ |
| | 22-0275-01-313 | Lower cover, 313 finish | Each | |
| | 22-0275-01-335 | Lower cover, 335 finish | | \$36. ⁰⁰ |
| | 22-0275-01-628 | Lower cover, 628 finish | | |
| 8 | 22-0275-02-605 | Lower cover, US3 (605) finish | E h | \$70.00 |
| | 22-0275-02-606 | Lower cover, US4 (606) finish | Each | \$78. ⁰⁰ |
| | 22-0275-04-629 | Lower cover, US32 (629) finish | Fach | \$65. ⁰⁰ |
| | 22-0275-04-630 | Lower cover, US32D (630) finish | Each | *05.** |
| 9 | 23-0024 | Lower housing | Each | \$36.00 |
| 10 | 31-0175-P | Lower bolt guide assembly | Each | \$21. ⁰⁰ |
| 11 | 25-0284-MP | Bolt guide bushing | Pkg. of 10 | \$ 11. 00 |
| 12 | 31-0192-02 | Lower rod assembly | Each | \$44. ⁰⁰ |
| 13 | 41-0902-04-IP | End cap assembly, nose end — metal | Each | \$32. ⁰⁰ |
| 14 | 25-0008 | Molding clip | Each | \$11. ⁰⁰ |
| 15 | 41-0282-01 | SVR final assembly, complete with rods | Each | \$259. ⁰⁰ |
| 15 | 41-0333-11 | SVR final assembly, top rod | Each | \$177. ⁰⁰ |
| 16 | 31-0235-01 | Upper rod assembly | Each | \$53. ⁰⁰ |
| 17 | 31-0202 | Strike plate assembly | Each | \$37. ⁰⁰ |
| | 91-0831-01-335 | Hardware pack for 313, 335 finishes | Each | \$14. ⁰⁰ |
| | 91-0831-01-605 | Hardware pack for US3 (605), US4 (606) finishes | Each | \$22. ⁰⁰ |
| NS | 91-0831-01-630 | Hardware pack for 628, US32 (629), US32D (630) finishes | Each | \$12. ⁰⁰ |
| нJ | 80-0180-199-01 | Exit device template, 8200 | | |
| | 80-0180-199-02 | Strike template, 8200 | Each | Email Only |
| | 80-0180-196 | Installation sheet, 8200 | | |

NS = Not shown $\:$ Note: Consult factory for doors over 54" above push bar.

US adamsrite.com | 800 872 3267 | customerservice.adamsrite@assaabloy.com CANADA assaabloydss.ca | 800 461 3007 | sales.dss.ca@assaabloy.com



Patent pending and/or patent www.assaabloydss.com/patents. Copyright © 2022, Hanchett Entry Systems, Inc., an ASSA ABLOY Group company. All rights reserved. Reproduction in whole or in part without the express written permission of Hanchett Entry Systems, Inc. is prohibited.



8300 Series MORTISE EXIT DEVICE

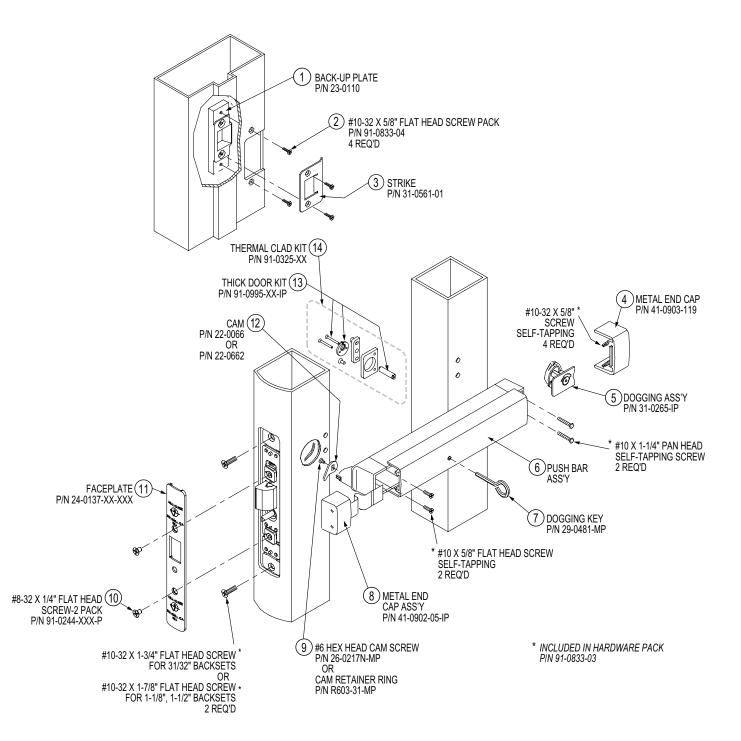
8300 Series Mortise Exit Device

| ITEM | PART NUMBER | DESCRIPTION | UNITS PKGD | 2022 PRICE |
|------|---|---|------------|----------------------|
| 1 | 91-0833-02 | #12-24 × 3/4" flat head combo screw | Each | \$8.00 |
| 2 | 22-0398-01-630 | Strike plate | Each | \$32.00 |
| 3 | 41-0903-119 | End cap assembly, hinge end — metal | Each | \$26. ⁰⁰ |
| 4 | 31-0265-IP | Dogging assembly, complete | Each | \$24. ⁰⁰ |
| | 8300 Push Bar — 313, 335, 628 finish | Push bar assembly: order by exit device Series (8300), door opening width and 313, 335, or 628 finish | Each | \$163.00 |
| 5 | 8300 Push Bar — 630 finish | Push bar assembly: order by exit device Series (8300), door opening width and US32D (630) finish | Each | \$433.00 |
| | 8300 Push Bar — 605, 606, 629 finish | Push bar assembly: order by exit device Series (8300), door opening width and US3 (605), US4 (606), US32 (629) finishes | Each | \$490. ⁰⁰ |
| 6 | 29-0481-MP | Dogging key | Pkg. of 10 | \$37. ⁰⁰ |
| 7 | 41-0902-05-IP | End cap assembly, nose end — metal | Each | \$32.00 |
| 8 | 26-0217N-MP | #6 hex head cam screw | Pkg. of 10 | \$18. ⁰⁰ |
| 0 | R603-31-MP | Cam retainer ring (past production) | | |
| 9 | 91-0244-335-P | #8-32 × 1/4" flat head screws, 335 finish | Pkg. of 2 | \$7.00 |
| 9 | 91-0244-628-P | #8-32 × 1/4" flat head screws, 628 finish | PKy. 01 Z | 1. |
| | 24-0138-01-313 | Faceplate kit with screws, 313 finish | | |
| 10 | 24-0138-01-335 | Faceplate kit with screws, 335 finish | Each | LIST |
| | 24-0138-01-628 | Faceplate kit with screws, 628 finish | | |
| 11 | 22-0066 | Latchbolt retraction cam with screw attachment | Each | LIST |
| | 22-0662 | Latchbolt retraction cam with retainer clip attachment | Each | \$12. ⁰⁰ |
| * | 91-0833-01 | Hardware pack | Each | \$12. ⁰⁰ |
| | 80-0180-122-01 | Device template, 3300 | | |
| NS | 80-0180-122-02 | Strike template, 3300 | Each | Email Only |
| | 80-0180-36 | Installation sheet, 8300 | | |

LIST = Refer to current pricelist NS = Not shown

US adamsrite.com | 800 872 3267 | customerservice.adamsrite@assaabloy.com CANADA assaabloydss.ca | 800 461 3007 | sales.dss.ca@assaabloy.com

43



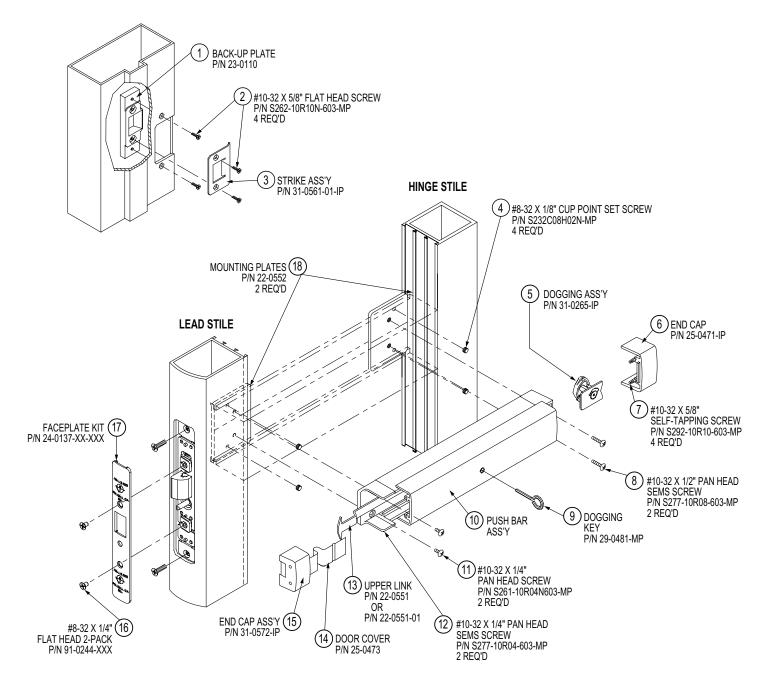
8400 Series MORTISE EXIT DEVICE

8400 Series Narrow Stile Mortise Exit Device

| ITEM | PART NUMBER | DESCRIPTION | UNITS PKGD | 2022 PRICE |
|------|---|---|------------|----------------------|
| 1 | 23-0110 | Back-up plate | Each | \$15. ⁰⁰ |
| 2 | 91-0833-04 | #10-32 × 5/8" flat head screw | Pkg. of 10 | \$ 9 .00 |
| 3 | 31-0561-01-IP | Strike assembly | Each | \$20. ⁰⁰ |
| 4 | 41-0903-119 | End cap assembly, hinge end — metal | Each | \$26. ⁰⁰ |
| 5 | 31-0265-IP | Dogging assembly, complete | Each | \$24. ⁰⁰ |
| | 8400 Push Bar — 313, 335, 628 finish | Push bar assembly: order by exit device Series (8400), door opening width and 313, 335, or 628 finish | Each | \$163.00 |
| 6 | 8400 Push Bar — 630 finish | Push bar assembly: order by exit device Series (8400), door opening width and US32D (630) finish | Each | \$433.00 |
| | 8400 Push Bar — 605, 606, 629 finish | Push bar assembly: order by exit device Series (8400), door opening width and US3 (605), US4 (606), US32 (629) finishes | Each | \$490. ⁰⁰ |
| 7 | 29-0481-MP | Dogging key | Pkg. of 10 | \$37.00 |
| 8 | 41-0902-05-IP | End cap assembly, nose end — metal | Each | \$32. ⁰⁰ |
| _ | 26-0217N-MP | #6 hex head cam screw | Pkg. of 10 | \$40 .00 |
| 9 | R603-31-MP | Cam retainer ring (past production) | | \$18.00 |
| | 91-0244-335-P | #8-32 × 1/4" flat head screws, 335 finish | 51 (6 | \$7.00 LIST |
| 10 | 91-0244-628-P | #8-32 × 1/4" flat head screws, 628 finish | Pkg. of 2 | |
| | 24-0137-01-313 | Faceplate kit with screws, flat or bevel, 313 finish | Each | |
| | 24-0137-01-335 | Faceplate kit with screws, flat or bevel, 335 finish | | |
| | 24-0137-01-628 | Faceplate kit with screws, flat or bevel, 628 finish | | |
| | 24-0137-01-672 | Faceplate kit with screws, flat or bevel, US26 (672) finish | | |
| | 24-0137-01-702 | Faceplate kit with screws, flat or bevel, US26D (702) finish | | |
| | 24-0137-02-313 | Faceplate kit with screws, radius, 313 finish | | |
| 11 | 24-0137-02-335 | Faceplate kit with screws, radius, 335 finish | | |
| | 24-0137-02-628 | Faceplate kit with screws, radius, 628 finish | | |
| | 24-0137-02-672 | Faceplate kit with screws, radius, US26 (672) finish | | |
| | 24-0137-02-702 | Faceplate kit with screws, radius, US26D (702) finish | | |
| | 24-0137-03-313 | Faceplate kit with screws, radius with weatherstrip, 313 finish | | |
| | 24-0137-03-335 | Faceplate kit with screws, radius with weatherstrip, 335 finish | | |
| | 24-0137-03-628 | Faceplate kit with screws, radius with weatherstrip, 628 finish | | |
| - 10 | 22-0066 | Latchbolt retraction cam with screw attachment | Each | \$13.00 |
| 12 | 22-0662 | Latchbolt retraction cam with retainer clip attachment | Each | \$12.00 |
| | 91-0995-02-IP | Thick door kit for 2" door | | |
| | 91-0995-03-IP | Thick door kit for 2-1/4" door | | |
| 13** | 91-0995-04-IP | Thick door kit for 2-1/2" door | Each | LIST |
| | 91-0995-05-IP | Thick door kit for 2-3/4" door | | |
| | 91-0325-01 | Thermal clad kit for 1-3/4" door with 1/4" cladding | _ · | 1107 |
| 14 | 91-0325-02 | Thermal clad kit for 1-3/4" door with 1/2" cladding | Each | LIST |
| * | 91-0833-03 | Hareware pack | Each | \$9.00 |
| | 80-0180-123-01 | Device template, 8400 | | |
| NS | 80-0180-123-02 | Strike template, 8400 | Each | Email Only |
| | 80-0180-38 | Installation sheet, 8400 | | |

LIST = Refer to current pricelist NS = Not shown Note: **Item #13 (above) Thick Door Kit for mortise exit devices available separately.





8475 Mortise Mid-Panel Exit Device

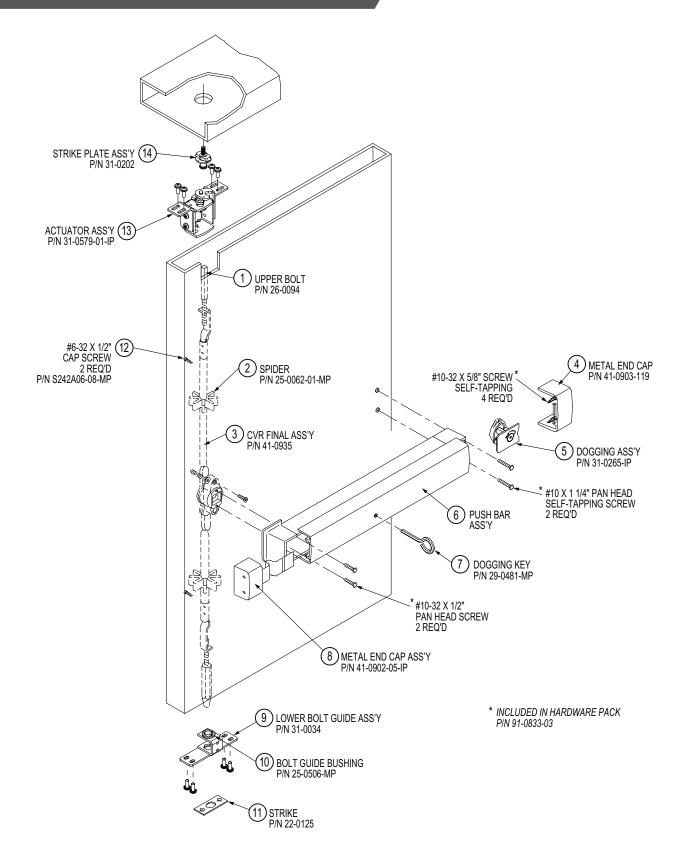
| ITEM | PART NUMBER | DESCRIPTION | UNITS PKGD | 2022 PRICE |
|------|---|---|------------|----------------------|
| 1 | 23-0110 | Back-up plate | Each | \$15.00 |
| 2 | S262-10R10N-603-MP | #10-32 \times 5/8" flat head screw | Pkg. of 10 | \$9. ⁰⁰ |
| 3 | 31-0561-01-IP | Strike assembly | Each | \$20. ⁰⁰ |
| 4 | S232C08H02N-MP | #8-32 × 1/8" cup point set screw | Pkg. of 10 | \$22. ⁰⁰ |
| 5 | 31-0265-IP | Dogging assembly, complete | Each | \$24. ⁰⁰ |
| 6 | 25-0471-IP | End cap (hinge end) | Each | \$13. ⁰⁰ |
| 7 | S292-10R10-603-MP | #10-32 × 5/8" self-tapping screw | Pkg. of 10 | \$12. ⁰⁰ |
| 8 | S277-10R08-603-MP | #10-32 × 1/2" pan head SEMS screw | Pkg. of 10 | \$11. ⁰⁰ |
| 9 | 29-0481-MP | Dogging key | Pkg. of 10 | \$37.00 |
| | 8475 Push Bar — 313, 335, 628 finish | Push bar assembly: order by exit device series (8475), door opening width and 313, 335, or 628 finish | Each | \$163. ⁰⁰ |
| 10* | 8475 Push Bar — 630 finish | Push bar assembly: order by exit device series (8475), door opening width and US32D (630) finish | Each | \$433. ⁰⁰ |
| | 8475 Push Bar — 605, 606, 629 finish | Push bar assembly: order by exit device series (8475), door opening width and US3 (605), US4 (606), US32 (629) finishes | Each | \$490. ⁰⁰ |
| 11 | S261-10R04N603-MP | #10-32 × 1/4" pan head screw | Pkg. of 10 | \$11. ⁰⁰ |
| 12 | S277-10R04-603-MP | #10-32 × 1/4" pan head SEMS screw (link) | Pkg. of 10 | \$13.00 |
| 10 | 22-0551 | Upper link for narrow stile | Each | \$20. ⁰⁰ |
| 13 | 22-0551-01 | Upper link for medium/wide stile | Each | \$17. ⁰⁰ |
| 14 | 25-0473 | Door cover | Each | \$11. ⁰⁰ |
| 15 | 31-0572-IP | End cap assembly, nose end — complete | Each | \$23. ⁰⁰ |
| 40 | 91-0244-335 | #8-32 × 1/4" flat head screws, 335 finish | DI (2 | t 7 00 |
| 16 | 91-0244-628 | #8-32 × 1/4" flat head screws, 628 finish | Pkg. of 2 | \$7.00 |
| | 24-0137-01-313 | Faceplate kit with screws, flat or bevel, 313 finish | | |
| | 24-0137-01-335 | Faceplate kit with screws, flat or bevel, 335 finish | | |
| | 24-0137-01-628 | Faceplate kit with screws, flat or bevel, 628 finish | | |
| | 24-0137-01-672 | Faceplate kit with screws, flat or bevel, US26 (672) finish | | |
| | 24-0137-01-702 | Faceplate kit with screws, flat or bevel, US26D (702) finish | | |
| | 24-0137-02-313 | Faceplate kit with screws, radius, 313 finish | | |
| 17 | 24-0137-02-335 | Faceplate kit with screws, radius, 335 finish | Each | LIST |
| | 24-0137-02-628 | Faceplate kit with screws, radius, 628 finish | | |
| | 24-0137-02-672 | Faceplate kit with screws, radius, US26 (672) finish | | |
| | 24-0137-02-702 | Faceplate kit with screws, radius, US26D (702) finish | | |
| | 24-0137-03-313 | Faceplate kit with screws, radius with weatherstrip, 313 finish | | |
| | 24-0137-03-335 | Faceplate kit with screws, radius with weatherstrip, 335 finish | | |
| | 24-0137-03-628 | Faceplate kit with screws, radius with weatherstrip, 628 finish | | |
| 18 | 22-0552 | Mounting plate | Each | \$ 9 ,00 |

LIST = Refer to current pricelist Note: Please contact factory for information on the 8475 Midpoint Mortise Exit Device.

Note: "Item No. 10 (above) requires dimensions between two facing stile sections (Dimension "A"). Please contact factory for more information.



8500 Series CONCEALED VERTICAL ROD



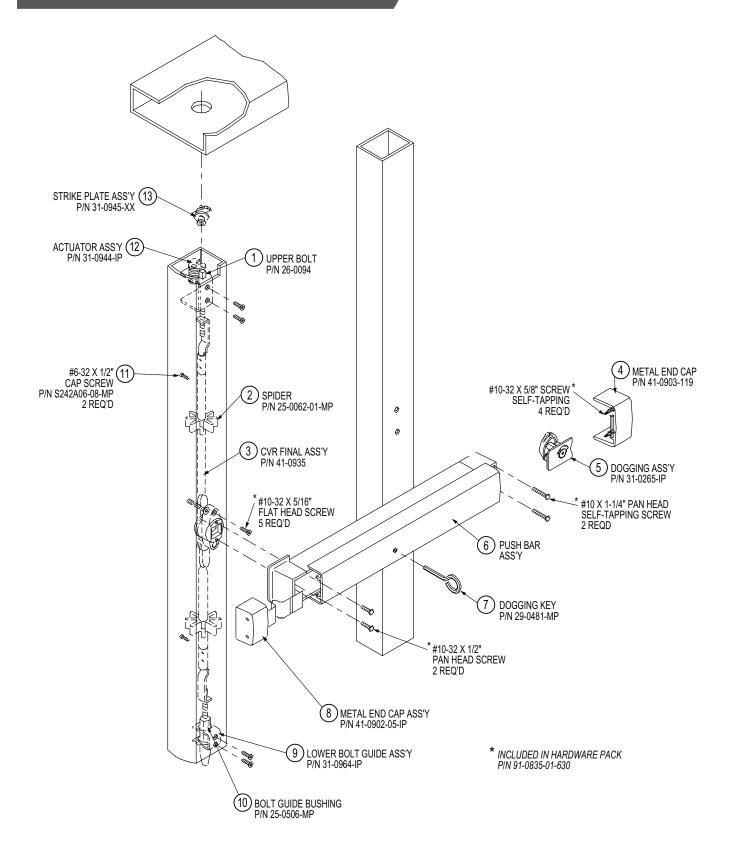
8500 Series

8500 Series Metal Door Concealed Vertical Rod

| ITEM | PART NUMBER | DESCRIPTION | UNITS PKGD | 2022 PRICE |
|------|---|---|------------|----------------------|
| 1 | 26-0094 | Upper bolt | Each | \$12. ⁰⁰ |
| 2 | 25-0062-01-MP | Spider | Pkg. of 10 | \$25. ⁰⁰ |
| 3 | 41-0935 | CVR final assembly, complete with bolts | Each | \$197. ⁰⁰ |
| 4 | 41-0903-119 | Metal end cap assembly, hinge end | Each | \$26. ⁰⁰ |
| 5 | 31-0265-IP | Dogging assembly, complete | Each | \$24. ⁰⁰ |
| | 8500 Push Bar (-PB) — 313, 335, 628 finish | Push bar assembly: order by exit device series (8500), door opening width and 313, 335, or 628 finish | Each | \$163.00 |
| 6 | 8500 Push Bar (-PB) — 630 finish | Push bar assembly: order by exit device series (8500), door opening width and US32D (630) finish | Each | \$433. ⁰⁰ |
| | 8500 Push Bar (-PB) — 605, 606, 629 finish | Push bar assembly: order by exit device series (8500), door opening width and US3 (605), US4 (606), US32 (629) finishes | Each | \$490. ⁰⁰ |
| 7 | 29-0481-MP | Dogging key | Pkg. of 10 | \$37.00 |
| 8 | 41-0902-05-IP | Metal end cap assembly, nose end | Each | \$32.00 |
| 9 | 31-0034 | Lower bolt guide assembly | Each | \$13.00 |
| 10 | 25-0506-MP | Bolt guide bushing | Pkg. of 10 | \$11. ⁰⁰ |
| 11 | 22-0125-ip | Strike (ANSI) | Each | \$25. ⁰⁰ |
| 12 | S242A06-08-MP | #6-32 × 1/2" cap screw, rod piercing | Pkg. of 10 | \$14. ⁰⁰ |
| 13 | 31-0579-01-IP | Top actuator assembly | Each | \$112. ⁰⁰ |
| 14 | 31-0202 | Strike plate assembly | Each | \$37.00 |
| * | 91-0836-01-603 | Hardware pack | Each | \$17. ⁰⁰ |
| | 80-0180-39-01 | Device template, 8500 | | |
| NS | 80-0180-39-02 | Strike template, 8500 | Each | Email Only |
| | 80-0180-51 | Installation sheet, 8600 | | |

NS = Not shown Note: Consult factory for doors over 66" above pushbar.

8600 Series CONCEALED VERTICAL ROD



8600 Series

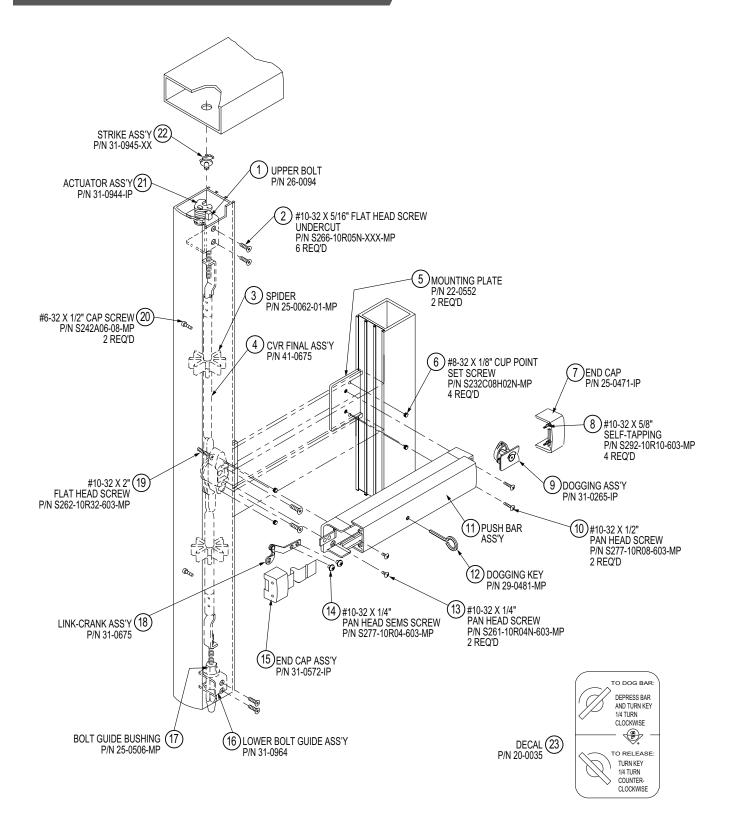
8600 Series Narrow Stile Concealed Vertical Rod

| ITEM | PART NUMBER | DESCRIPTION | UNITS PKGD | 2022 PRICE |
|------|---|---|------------|-----------------------------|
| 1 | 26-0094 | Upper bolt | Each | \$12. ⁰⁰ |
| 2 | 25-0062-01-MP | Spider | Pkg. of 10 | \$25. ⁰⁰ |
| 3 | 41-0935 | CVR final assembly, complete with bolts | Each | \$197.00 |
| 4 | 41-0903-119 | Metal end cap assembly, hinge end | Each | \$26. ⁰⁰ |
| 5 | 31-0265-IP | Dogging assembly, complete | Each | \$24. ⁰⁰ |
| | 8600 Push Bar (-PB) — 313, 335, 628 finish | Push bar assembly: order by exit device series (8600), door opening width and 313, 335, or 628 finish | Each | \$163.ºº |
| 6 | 8600 Push Bar (-PB) — 630 finish | Push bar assembly: order by exit device series (8600), door opening width and US32D (630) finish | Each | \$433. ⁰⁰ |
| | 8600 Push Bar (-PB) — 605, 606, 629 finish | Push bar assembly: order by exit device series (8600), door opening width and US3 (605), US4 (606), US32 (629) finishes | Each | \$490. ⁰⁰ |
| 7 | 29-0481-MP | Dogging key | Pkg. of 10 | \$37.00 |
| 8 | 41-0902-05-IP | Metal end cap assembly, nose end | Each | \$32.00 |
| 9 | 31-0964-IP | Lower bolt guide assembly | Each | \$11.00 |
| 10 | 25-0506-MP | Bolt guide bushing | Pkg. of 10 | \$11.00 |
| 11 | S242A06-08-MP | #6-32 × 1/2" cap screw, rod piercing | Pkg. of 10 | \$14. ⁰⁰ |
| 12 | 31-0944-IP | Actuator, top assembly | Each | \$40. ⁰⁰ |
| 13 | 31-0945 | Strike plate assembly | Each | \$25. ⁰⁰ |
| 13 | 31-0945-MP | Strike plate assembly multipack | Pkg. of 10 | \$235. ⁰⁰ |
| * | 91-0835-01-630 | Hardware Pack | Each | \$ 8 . ⁰⁰ |
| | 80-0180-39-01 | Device template, 8500 | | |
| NS | 80-0180-39-02 | Strike template, 8500 | Each | Email Only |
| | 80-0180-51 | Installation sheet, 8600 | | |

NS = Not shown



8675 CONCEALED VERTICAL ROD MID-PANEL EXIT DEVICE



8675 CONCEALED VERTICAL ROD MID-PANEL EXIT DEVICE

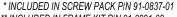
| ITEM | PART NUMBER | DESCRIPTION | UNITS PKGD | 2022 PRICE |
|------|---|---|------------|----------------------|
| 1 | 26-0094 | Upper bolt | Each | \$12.00 |
| 2 | S266-10R05N-119-MP | #10-32 × 5/16" flat head screw, 119 finish | Pkg. of 10 | \$15.00 |
| 2 | S266-10R05N-603-MP | #10-32 × 5/16" flat head screw, 603 finish | Pkg. of 10 | \$13.00 |
| 3 | 25-0062-01-MP | Spider | Pkg. of 10 | \$25. ⁰⁰ |
| 4 | 41-0675 | CVR final assembly, complete with bolts | Each | \$179. ⁰⁰ |
| 5 | 22-0552 | Mounting plate | Each | \$9. ⁰⁰ |
| 6 | S232C08H02N-MP | #8-32 × 1/8" cup point set screw | Pkg. of 10 | \$22. ⁰⁰ |
| 7 | 25-0471-IP | End cap (hinge end) | Each | \$13. ⁰⁰ |
| 8 | S292-10R10-603-MP | #10-32 × 5/8" self-tapping screw | Pkg. of 10 | \$12.00 |
| 9 | 31-0265-IP | Dogging assembly, complete | Each | \$24. ⁰⁰ |
| 10 | S277-10R08-603-MP | #10-32 × 1/2" pan head SEMS screw | Pkg. of 10 | \$11. ⁰⁰ |
| | 8675 Push Bar (-PB) — 313, 335, 628 finish | Push bar assembly: order by exit device Series (8675), door opening width and 313, 335, or 628 finish | Each | \$163. ⁰⁰ |
| 11 | 8675 Push Bar (-PB) — 630 finish | Push bar assembly: order by exit device Series (8675), door opening width and US32D (630) finish | Each | \$433. ⁰⁰ |
| | 8675 Push Bar (-PB) — 605, 606, 629 finish | Push bar assembly: order by exit device Series (8675), door opening width and US3 (605), US4 (606), US32 (629) finishes | Each | \$490. ⁰⁰ |
| 12 | 29-0481-MP | Dogging key | Pkg. of 10 | \$37. ⁰⁰ |
| 13 | S261-10R04N603-MP | #10-32 × 1/4" pan head screw | Pkg. of 10 | \$11. ⁰⁰ |
| 14 | S277-10R04-603-MP | #10-32 × 1/4" pan head SEMS screw (link) | Pkg. of 10 | \$13.00 |
| 15 | 31-0572-IP | End cap assembly, nose end — complete | Each | \$23. ⁰⁰ |
| 16 | 31-0964-IP | Lower bolt guide assembly | Each | \$11. ⁰⁰ |
| 17 | 25-0506-MP | Bolt guide bushing | Pkg. of 10 | \$11. ⁰⁰ |
| 18 | 31-0675 | Link-crank assembly | Each | \$12.00 |
| 19 | S262-10R32-603-MP | #10-32 × 2" flat head screw | Pkg. of 10 | \$9.00 |
| 20 | S242A06-08-MP | #6-32 × 1/2" cap screw, rod piercing | Pkg. of 10 | \$14.00 |
| 21 | 31-0944-IP | Actuator, top assembly | Each | \$40. ⁰⁰ |
| 22 | 31-0945 | Strike plate assembly | Each | \$25. ⁰⁰ |
| 22 | 31-0945-MP | Strike plate assembly multipack | Pkg. of 10 | \$235. ⁰⁰ |
| 23 | 20-0035 | Decal (dogging instructions) | Each | \$21.00 |
| NC | 80-0180-137 | Device installation sheet, 8675 | E.J. | Empil On I |
| NS | 80-0180-134 | Strike installation sheet, 8675 | Each | Email Only |

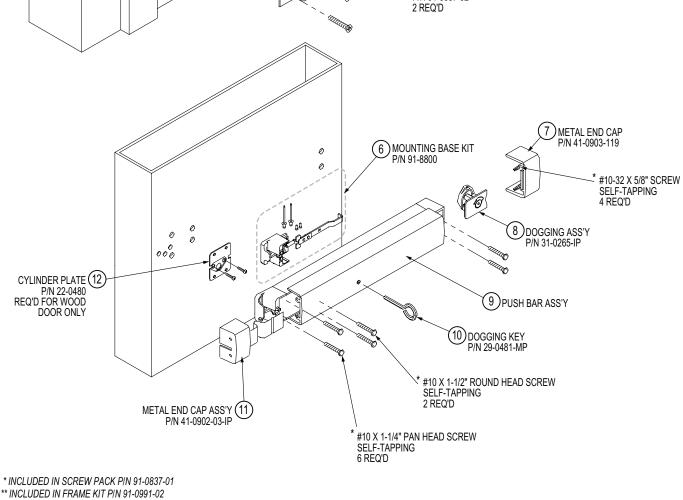
8675 Concealed Vertical Rod Mid-Panel Exit Device

NS = Not shown Note: Consult factory for doors over 66" above pushbar. Note: Please contact factory for information on the 8675 CVR Midpanel Exit Device.



54 EXIT DEVICES





1 STRIKE SPACER P/N 22-0481-04-MP 4 REQ'D

> ** (2)

> > Y

1 REQ'D

Q 16

Ø

STRIKE SPACER P/N 22-0481-03-MP

**

** 4) STRIKE P/N 22-0430

3 STRIKE PLUG P/N 25-0625-MP 2 REQ'D

**

5 #10-32 X 3/4" FLAT HEAD SCREW P/N 91-0837-02

8700 Series **RIM EXIT DEVICE**

Ø


Ø

8700 Series RIM EXIT DEVICE

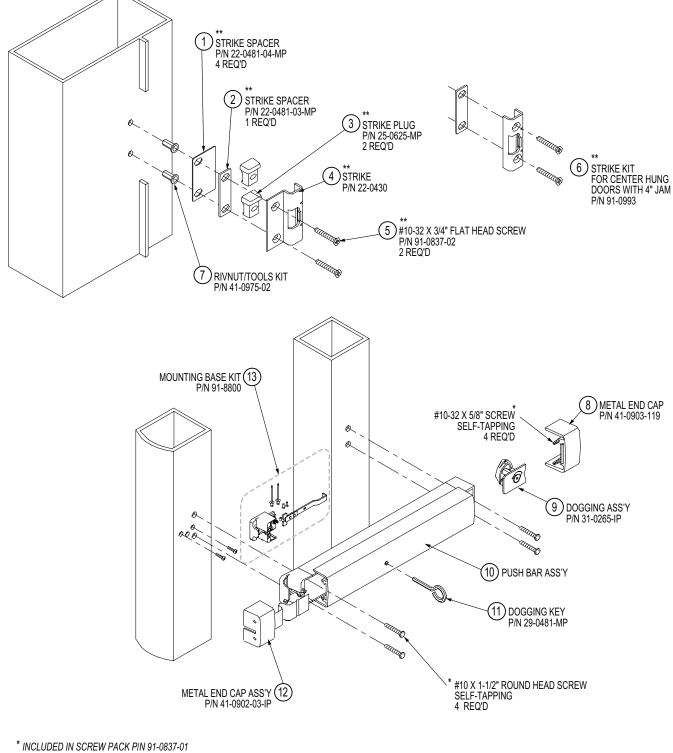
8700 Series Rim Exit Device

| ITEM | PART NUMBER | DESCRIPTION | UNITS PKGD | 2022 PRICE |
|------|---|---|------------|----------------------|
| 1 | 22-0481-04-MP | Strike spacer | Pkg. of 10 | \$26. ⁰⁰ |
| 2 | 22-0481-03-MP | Strike spacer | Pkg. of 10 | \$26. ⁰⁰ |
| 3 | 25-0625-MP | Strike plug | Pkg. Of 2 | \$14.00 |
| 4 | 22-0430-IP | Strike | Each | \$13.00 |
| 5 | 91-0837-02 | #10-32 × 3/4" flat head screws | Pkg. of 2 | \$ 8 .00 |
| 6 | 91-8800 | Mounting base kit, includes starwheel | Each | \$163. ⁰⁰ |
| 7 | 41-0903-119 | Metal end cap assembly, hinge end | Each | \$26. ⁰⁰ |
| 8 | 31-0265-IP | Dogging assembly, complete | Each | \$24. ⁰⁰ |
| | 8700 Push Bar (-PB) — 313, 335, 628 finish | Push bar assembly: order by exit device Series (8700), door opening width and 313, 335, or 628 finish | Each | \$163. ⁰⁰ |
| 9 | 8700 Push Bar (-PB) — 630 finish | Push bar assembly: order by exit device Series (8700), door opening width and US32D (630) finish | Each | \$433. ⁰⁰ |
| | 8700 Push Bar (-PB) — 605, 606, 629 finish | Push bar assembly: order by exit device Series (8700), door opening width and US3 (605), US4 (606), US32 (629) finishes | Each | \$490. ⁰⁰ |
| 10 | 29-0481-MP | Dogging key | Pkg. of 10 | \$37. ⁰⁰ |
| 11 | 41-0902-03-IP | Metal end cap assembly, latch end | Each | \$32. ⁰⁰ |
| 12 | 22-0480 | Cylinder plate for wood door applications | Each | \$14. ⁰⁰ |
| * | 91-0837-01 | Hardware pack | Each | \$8.00 |
| ** | 91-0991-02 | Frame kit for wood and hollow metal | Each | \$51. ⁰⁰ |
| | 80-0180-124-01 | Device template, 3700 | | |
| NS | 80-0180-124-02 | Strike template, 3700 | Each | Email Only |
| | 80-0180-40 | Installation sheet, 8700 | | |

NS = Not shown



8800 Series RIM EXIT DEVICE



** INCLUDED IN FRAME KIT P/N 91-0992-02

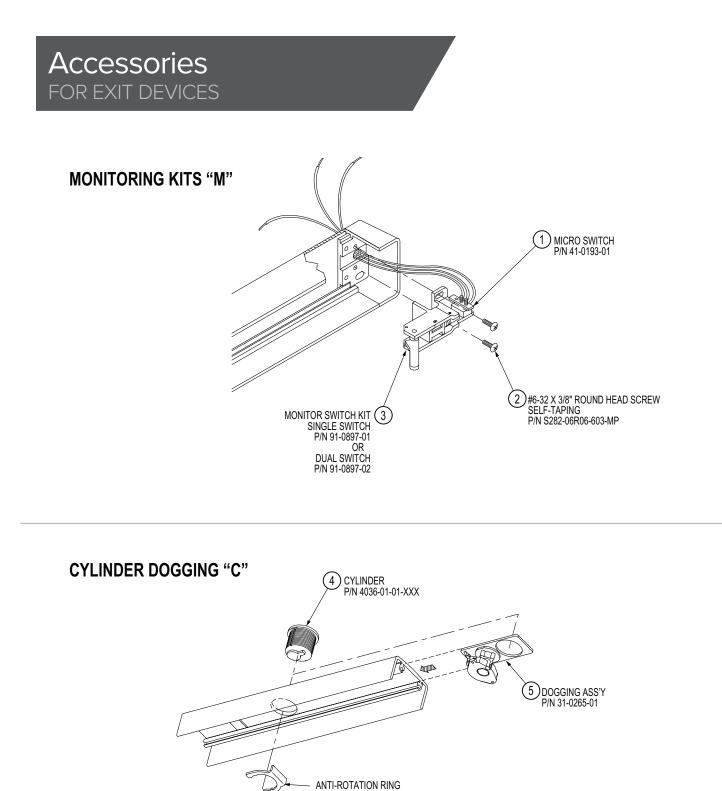
8800 Series RIM EXIT DEVICE

8800 Series Narrow Stile Rim Exit Device

| ITEM | PART NUMBER | DESCRIPTION | UNITS PKGD | 2022 PRICE |
|------|---|---|------------|---------------------------------|
| 1 | 22-0481-04-MP | Strike spacer | Pkg. of 10 | \$26. ⁰⁰ |
| 2 | 22-0481-03-MP | Strike spacer | Pkg. of 10 | \$26. ⁰⁰ |
| 3 | 25-0625-MP | Strike plug | Pkg. Of 2 | ^{\$} 14. ⁰⁰ |
| 4 | 22-0430 | Strike | Each | \$13.00 |
| 5 | 91-0837-02 | #10-32 × 3/4" flat head screws | Pkg. of 2 | \$8. ⁰⁰ |
| 6 | 91-0993 | Strike kit for center hung door with 4" jamb | Each | \$30.00 |
| 7 | 41-0975-02 | Rivnut tool kit assembly | Each | \$15.00 |
| 8 | 41-0903-119 | Metal end cap assembly, hinge end | Each | \$26. ⁰⁰ |
| 9 | 31-0265-IP | Dogging assembly, complete | Each | \$24. ⁰⁰ |
| | 8800 Push Bar (-PB) — 313, 335, 628 finish | Push bar assembly: order by exit device Series (8800), door opening width and 313, 335, or 628 finish | Each | \$163.00 |
| 10 | 8800 Push Bar (-PB) — 630 finish | Push bar assembly: order by exit device Series (8800), door opening width and US32D (630) finish | Each | \$433. ⁰⁰ |
| | 8800 Push Bar (-PB) — 605, 606, 629 finish | Push bar assembly: order by exit device Series (8800), door opening width and US3 (605), US4 (606), US32 (629) finishes | Each | \$490. ⁰⁰ |
| 11 | 29-0481-MP | Dogging key | Pkg. of 10 | \$ 37 . ⁰⁰ |
| 12 | 41-0902-03-IP | End cap assembly, latch end — metal | Each | \$32.00 |
| 13 | 91-8800 | Mounting base kit, includes starwheel | Each | \$163. ⁰⁰ |
| * | 91-0837-01 | Hardware pack | Each | \$ 8 . ⁰⁰ |
| ** | 91-0992-02 | Frame kit for aluminum | Each | \$84. ⁰⁰ |
| | 80-0180-125-01 | Device template, 8800 | | |
| NS | 80-0180-125-02 | Strike template, 8800 | Each | Email Only |
| | 80-0180-41 | Installation sheet, 8800 | | |

NS = Not shown





LOCKING NUT

LOCKING NUT TOOL

6 CYLINDER KIT P/N 91-0099

Accessories FOR EXIT DEVICES

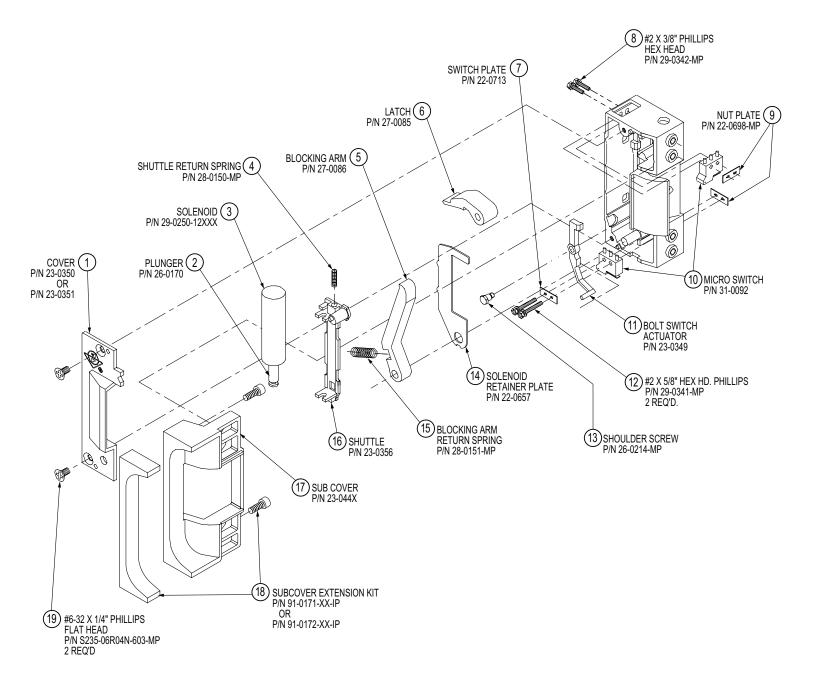
Accessories for Exit Devices

| ITEM | PART NUMBER | DESCRIPTION | UNITS PKGD | 2022 PRICE | | | |
|---------|---------------------|---|------------|---------------------|--|--|--|
| Monito | Monitoring Kits "M" | | | | | | |
| 1 | 41-0193-01 | Micro switch assembly with wires | Each | \$84.00 | | | |
| 2 | S282-06R06-603-MP | #6-32 × 3/8" round head self-tapping screw | Pkg. of 10 | \$11. ⁰⁰ | | | |
| 3 | 91-0897-01 | Single switch monitor kit (includes: monitor switch assembly, screws, wire nuts and installation instructions) | Fash | LIST | | | |
| 3 | 91-0897-02 | Dual switches monitor kit (includes: monitor switch assembly, screws, wire nuts and installation instructions) | Each | LIST | | | |
| Cylinde | er Dogging "C" | | | | | | |
| | 4036-01-01-313 | Mortise cylinder, 313 finish | | | | | |
| 4 | 4036-01-01-335 | Mortise cylinder, 335 finish | Each | LIST | | | |
| | 4036-01-01-628 | Mortise cylinder, 628 finish | | | | | |
| 5 | 31-0265-01 | Dogging Assembly | Each | \$24. ⁰⁰ | | | |
| 6 | 91-0099 | Cylinder kit | Each | \$20.00 | | | |

LIST = Refer to current pricelist



7100 ELECTRIC STRIKE



60 ELECTRIC STRIKES

7100 ELECTRIC STRIKE

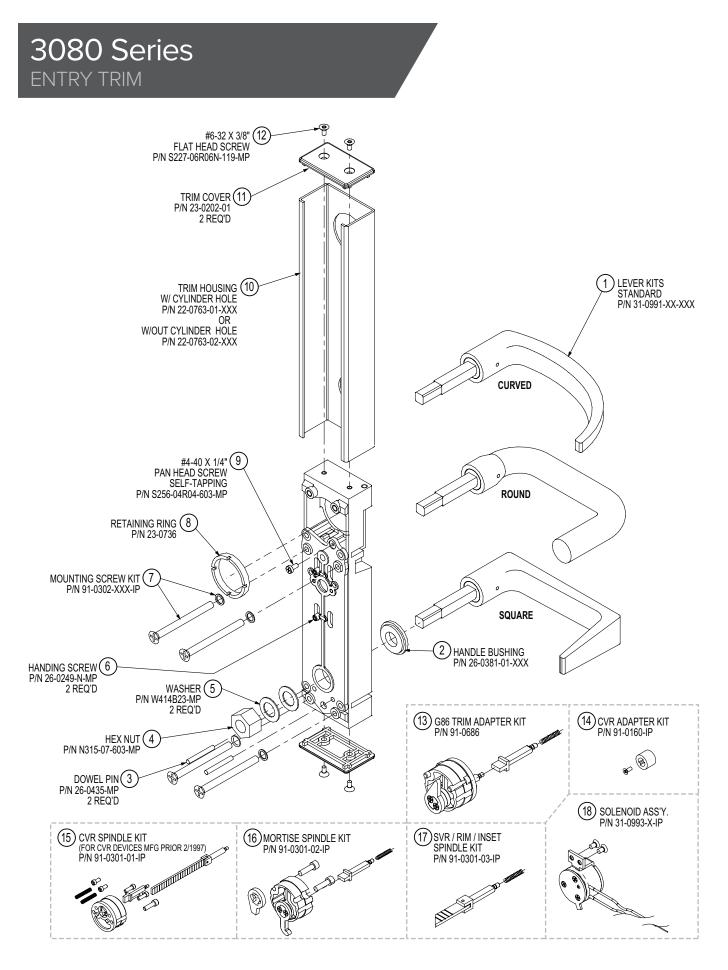
7100 Electric Strike

| ITEM | PART NUMBER | DESCRIPTION | UNITS PKGD | 2022 PRICE |
|------|--------------------|--|------------|----------------------|
| | 23-0350 | Back cover 1/2" (7100, 7101, 7110, 7111, 7130, 7131, 7140) | | \$14. ⁰⁰ |
| 1 | 23-0351 | Back cover 3/4" (7160, 7170) | Each | ^{\$14.00} |
| 2 | 26-0170 | Plunger | Each | \$8. ⁰⁰ |
| | 29-0250-12ACI | Solenoid; 12 VAC intermittent | | |
| | 29-0250-12DCC | Solenoid; 12 VDC continuous / 24 VAC intermittent | | |
| 3 | 29-0250-16ACI | Solenoid; 16 VAC intermittent | Each | \$55. ⁰⁰ |
| | 29-0250-16DCC | Solenoid; 16 VDC continuous | | |
| | 29-0250-24DCC | Solenoid; 24 VDC continuous | | |
| 4 | 28-0150-MP | Shuttle return spring | Pkg. of 10 | \$13.00 |
| 5 | 27-0086 | Blocking arm | Each | \$13.00 |
| 6 | 27-0085 | Latch | Each | \$9. ⁰⁰ |
| 7 | 22-0713 | Switch plate | Each | \$7.00 |
| 8 | 29-0342-MP | #2 × 3/8" Phillips hex head | Pkg. of 10 | \$8.00 |
| 9 | 22-0698-MP | Nut plate | Pkg. of 10 | \$14. ⁰⁰ |
| 10 | 31-0092 | Microswitch | Each | \$105. ⁰⁰ |
| 11 | 23-0349 | Bolt switch actuator | Each | \$12.00 |
| 12 | 29-0341-MP | #2 × 5/8" Phillips hex head | Pkg. of 10 | \$12.00 |
| 13 | 26-0214-MP | Shoulder screw | Pkg. of 10 | \$53.00 |
| 14 | 22-0657 | Solenoid retainer plate | Each | \$13.00 |
| 15 | 28-0151-MP | Blocking arm return spring | Pkg. of 10 | \$ 9 .00 |
| 16 | 23-0356 | Shuttle | Each | \$9.00 |
| | 23-0443 | Subcover, 1/2" flat (7100, 7110, 7111, 7130, 7140) | Each | \$21.00 |
| 17 | 23-0444 | Subcover, 1/2" radius (7101, 7131) | Each | \$21.00 |
| | 23-0445 | Subcover, 3/4" (7160, 7170) | Each | \$24. ⁰⁰ |
| 40* | 91-0171-XX-IP | Subcover lip extension kit (7100, 7110, 7111, 7130, 7140) | _ · | LICT |
| 18* | 91-0172-XX-IP | Subcover lip extension kit (7160, 7170) | Each | LIST |
| 19 | S235-06R04N-603-MP | #6-32 × 1/4" flat head screw | Pkg. of 10 | \$8.00 |
| NS | 91-0077-01-335 | Mounting kit (2-mounting tabs, 2-mounting screws, 2-press nuts, adhesive shims, 2-wire nuts), 335 finish | Each | \$18. ⁰⁰ |
| СИ | 91-0077-01-603 | Mounting kit (2-mounting tabs, 2-mounting screws, 2-press nuts, adhesive shims, 2-wire nuts), 603 finish | EdCII | 10. |

LIST = Refer to current pricelist NS = Not shown

Note: *Item #18 (above) Specify lip extension requirements, refer to catalog for "A" dimension. Extensions provided in 1/8" increments beginning with -01 for a 3/8" extension.





 $_{62}$ TRIM

3080 Series ENTRY TRIM

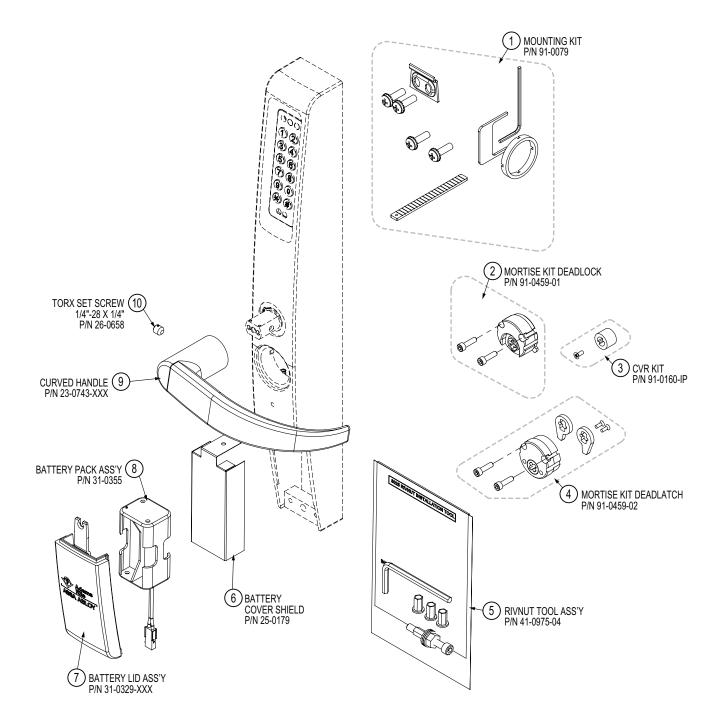
3080 Series Entry Trim

| ITEM | PART NUMBER | DESCRIPTION | UNITS PKGD | 2022 PRICE |
|------|--------------------|--|------------|----------------------------------|
| | 31-0991-02-10B | Round handle kit, US10B (613) finish | | ^{\$} 105. ⁰⁰ |
| | 31-0991-02-630 | Round handle kit, US32D (630) finish | | |
| 4 | 31-0991-03-10B | Square handle kit, US10B (613) finish | E h | |
| 1 | 31-0991-03-630 | Square handle kit, US32D (630) finish | Each | |
| | 31-0991-01-10B | Curved handle kit, US10B (613) finish | | |
| | 31-0991-01-630 | Curved handle kit, US32D (630) finish | | |
| 2 | 26-0381-01-121 | Handle bushing, 121 finish | E h | |
| 2 | 26-0381-01-626 | Handle bushing, US26D (626) finish | Each | \$12. ⁰⁰ |
| 3 | 26-0435-MP | Dowel pin | Pkg. of 10 | \$18. ⁰⁰ |
| 4 | N315-07-603-MP | Hex nut with nylon insert | Pkg. of 10 | \$11. ⁰⁰ |
| 5 | W414B23-MP | Washer | Pkg. of 10 | \$14. ⁰⁰ |
| 6 | 26-0249N-MP | Handing screw | Pkg. of 10 | \$61. ⁰⁰ |
| _ | 91-0302-121-IP | Mounting screw kit for US3 (605), US4 (606), and US26 (625) finishes | Each | \$44. ⁰⁰ |
| 7 | 91-0302-603-IP | Mounting screw kit for US10B (613) and US26D (626) finishes | Each | \$32. ⁰⁰ |
| 8 | 23-0736 | Retaining ring | Each | \$8.00 |
| 9 | S256-04R04-603-MP | #4-40 × 1/4 pan head self-tapping screw | Pkg. of 10 | \$9. ⁰⁰ |
| | 22-0763-01-121PC | Trim housing with cylinder hole, matches US10B (613) finish | | \$44. ⁰⁰ |
| | 22-0763-01-630 | Trim housing with cylinder hole, US32D (630) finish | | |
| 10 | 22-0763-02-121PC | Trim housing without cylinder hole, matches US10B (613) finish | Each | |
| | 22-0763-02-630 | Trim housing without cylinder hole, US32D (630) finish | | |
| 11 | 23-0202-01 | Trim cover | Each | \$15. ⁰⁰ |
| 12 | S227-06R06N-119-MP | #6-32 × 3/8" flat head screw | Pkg. of 10 | \$11. ⁰⁰ |
| 13 | 91-0686 | Trim kit adapter for G86 exit device | Each | \$35. ⁰⁰ |
| 14 | 91-0160-IP | CVR tailpiece adapter kit | Each | \$12.00 |
| 15 | 91-0301-01-IP | CVR spindle kit for devices manufactured prior to 1997 | Each | \$41.00 |
| 16 | 91-0301-02-IP | Mortise spindle kit | Each | \$30.00 |
| 17 | 91-0301-03-IP | SVR / rim / inset spindle kit | Each | \$13. ⁰⁰ |
| | 31-0993-1-IP | Solenoid assembly 24VDC fail-safe | | |
| | 31-0993-2-IP | Solenoid assembly 12VDC fail-safe | | |
| 18 | 31-0993-3-IP | Solenoid assembly 24VDC fail-secure | Each | \$559. ⁰⁰ |
| | 31-0993-4-IP | Solenoid assembly 12VDC fail-secure | | |
| | 91-0118 | Tactile strip kit for standard Series levers 01, 03 | Each | LIST |
| | 80-0180-301-01 | Stick-on template, SVR | | |
| | 80-0180-301-02 | Stick-on template, mortise / mortise inset | | |
| | 80-0180-301-03 | Stick-on template, CVR | | |
| NS | 80-0180-301-04 | Stick-on template, rim | Each | \$14.00 |
| | 80-0180-301-05 | Stick-on template, inset CVR | | |
| | 80-0180-301-08 | Stick-on template, wood door CVR | | |
| | 80-0180-3080 | Installation instructions | Each | Email Only |

LIST = Refer to current pricelist NS = Not shown Note: Solenoid assemblies can only be used in electrified 3080E Entry Trim.



eForce[®]-150 3090



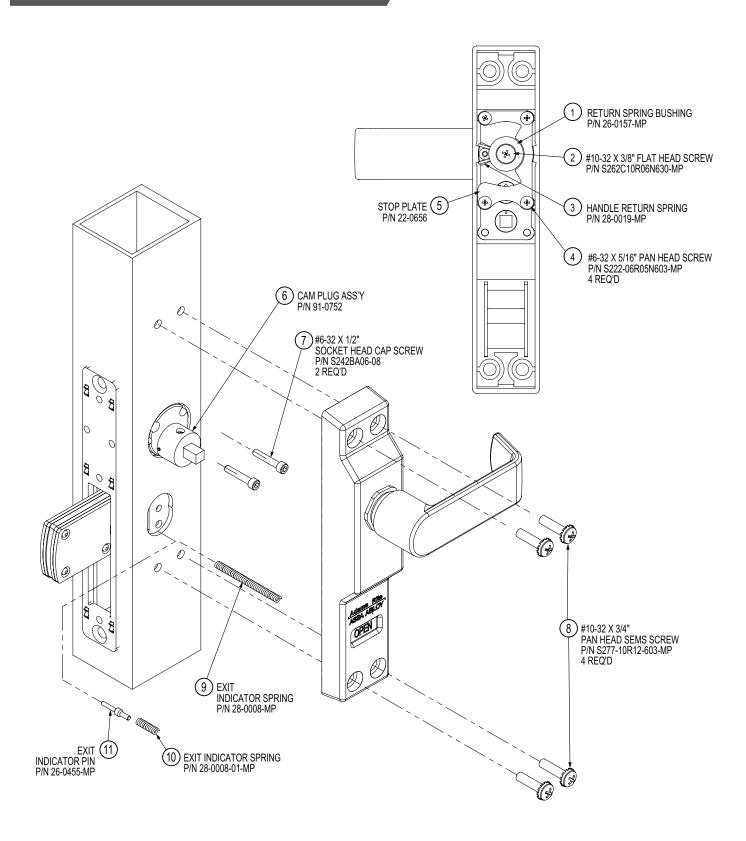
eForce[®]-150 3090 KEYLESS ENTRY

eForce®-150 3090 Keyless Entry

| ITEM | PART NUMBER | DESCRIPTION | UNITS PKGD | 2022 PRICE |
|------|---------------|--|------------|---------------------|
| 1 | 91-0079 | Mounting kit | Each | \$18. ⁰⁰ |
| 2 | 91-0459-01 | Mortise kit, deadlock | Each | \$31. ⁰⁰ |
| 3 | 91-0160-IP | CVR tailpiece adapter kit | Each | \$12. ⁰⁰ |
| 4 | 91-0459-02 | Mortise kit, deadlatch | Each | \$31. ⁰⁰ |
| 5 | 41-0975-04 | Rivnut tool kit assembly | Each | \$17. ⁰⁰ |
| 6 | 25-0179 | Battery cover, plastic shield | Each | \$ 8. 00 |
| 7 | 31-0329-626 | Battery lid assembly, US26D (626) finish | | \$34. ⁰⁰ |
| / | 31-0329-121PC | Battery lid assembly, 121 dark bronze finish | Each | *34.** |
| 8 | 31-0355 | Battery pack assembly | Each | \$26. ⁰⁰ |
| 9 | 23-0743-626 | Curved handle US26D (626) finish | | \$53. ⁰⁰ |
| 9 | 23-0743-121PC | Curved handle 121 finish | Each | ·53.°° |
| 10 | 26-0658 | Torx set screw 1/4"-28 x 1/4" | Each | \$8.00 |



4550 MS® DEADLOCK LEVER



66 TRIM

4550 MS° DEADLOCK LEVER

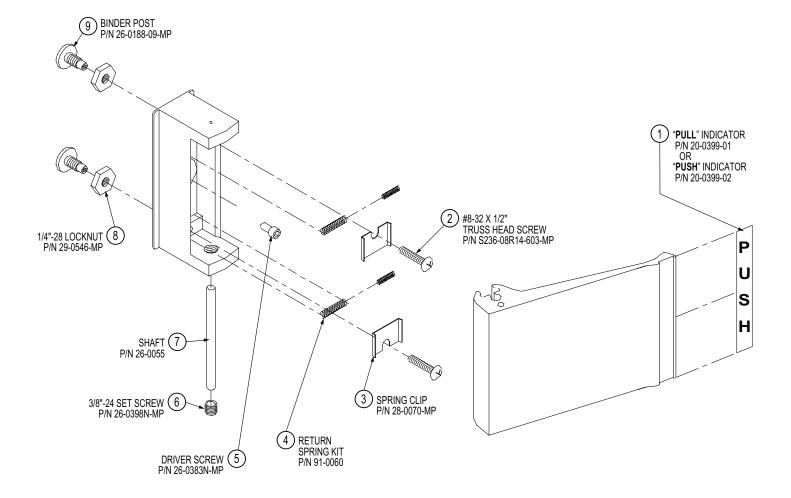
4550 Deadlock Lever

| ITEM | PART NUMBER | DESCRIPTION | UNITS PKGD | 2022 PRICE |
|------|-------------------|--|------------|---------------------|
| 1 | 26-0157-MP | Return spring bushing | Pkg. of 10 | \$41. ⁰⁰ |
| 2 | S262C10R06N630-MP | #10-32 × 3/8" flat head screw | Pkg.of 10 | \$11. ⁰⁰ |
| 3 | 28-0019-MP | Handle return spring | Pkg. of 10 | \$44. ⁰⁰ |
| 4 | S222-06R05N603-MP | #6-32 × 5/16" pan head screw | Pkg.of 10 | \$8. ⁰⁰ |
| 5 | 22-0656 | Stop plate | Each | \$8. ⁰⁰ |
| 6 | 91-0752 | Cam plug assembly kit, clutched MS lever | Each | \$96. ⁰⁰ |
| 7 | S242BA06-08 | #6-32 × 1/2 socket head cap screw | Each | \$8.00 |
| 8 | S277-10R12-603-MP | #10-32 × 3/4" pan head SEMS screw | Pkg. of 10 | \$ 9 .00 |
| 9 | 28-0008-MP | Exit indicator spring | Pkg. of 10 | \$18.00 |
| 10 | 28-0008-01-MP | Exit indicator spring for 2 or 3 point locks | Pkg. of 10 | \$18.00 |
| 11 | 26-0455-MP | Exit indicator pin for 2 or 3 point locks | Pkg. of 10 | \$96. ⁰⁰ |
| NG | 80-0180-455 | Stick-on template | Each | \$14.00 |
| NS | 80-0180-460 | Installation instructions | Each | Email Only |

NS = Not shown



4590 DEADLATCH PADDLE



68 TRIM

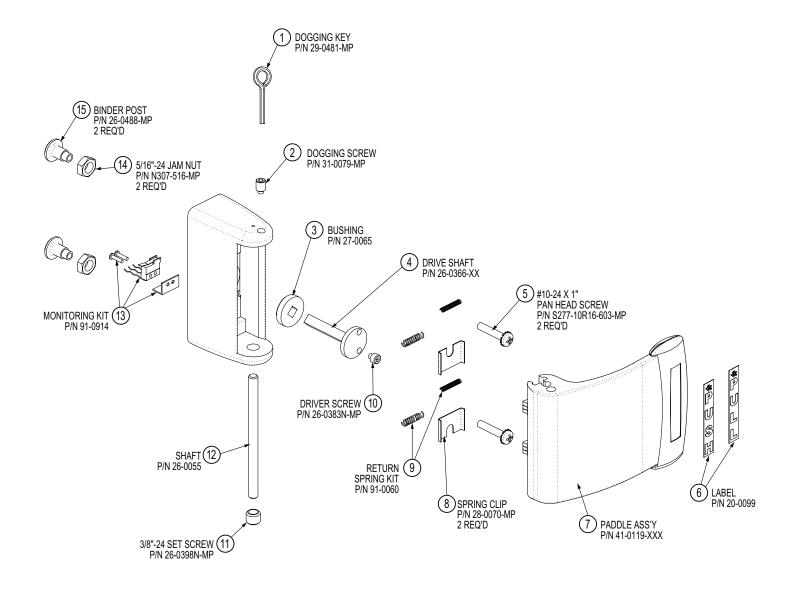
4590 DEADLATCH PADDLE

4590 Deadlatch Paddle

| ITEM | PART NUMBER | DESCRIPTION | UNITS PKGD | 2022 PRICE |
|------|-------------------|---|------------|---------------------|
| 1 | 20-0399-01 | PULL indicator | Fach | \$8.00 |
| | 20-0399-02 | PUSH indicator | Each | *ð.ºº |
| 2 | S236-08R14-603-MP | #8-32 \times 1/2 truss head screw with lockwasher | Pkg. of 10 | \$8.00 |
| 3 | 28-0070-MP | Spring clip | Pkg. of 10 | \$8.00 |
| 4 | 91-0060 | Return spring kit, includes all four springs | Each | \$11.00 |
| 5 | 26-0383N-MP | Driver screw | Pkg. of 10 | \$86. ⁰⁰ |
| 6 | 26-0398N-MP | 3/8"-24 set screw | Pkg. of 10 | \$32.00 |
| 7 | 26-0055 | Shaft | Each | \$7. ⁰⁰ |
| 8 | 29-0546-MP | 1/4-28 Locknut | Pkg. of 10 | \$18. ⁰⁰ |
| 9 | 26-0188-09-MP | Binder post | Pkg. of 10 | \$23.00 |
| | 80-0180-200 | Instruction sheet, 4590 | | |
| NS | 80-0180-201 | Instruction sheet, 4590M | Each | Email Only |
| | 80-0180-202 | Instruction sheet, 4590MA | | |

NS = Not shown





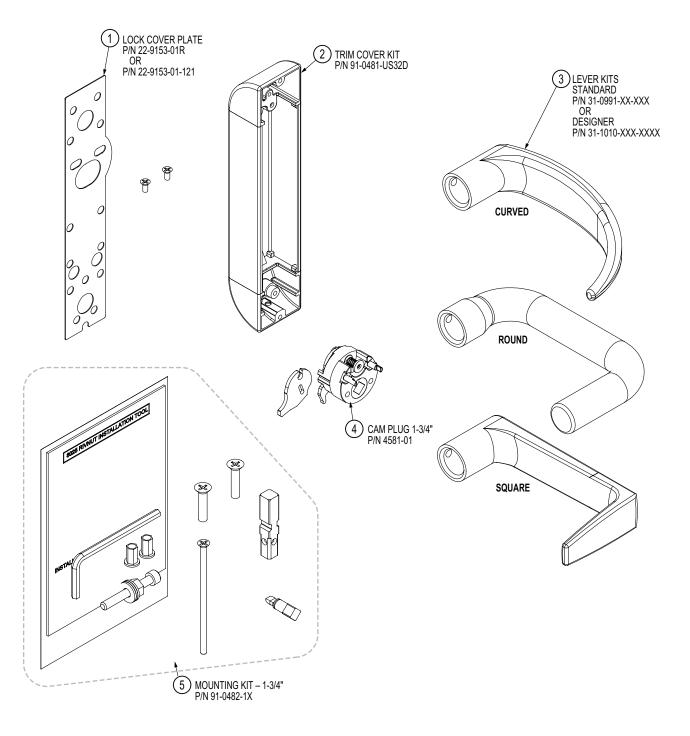
4591 DEADLATCH PADDLE

4591 Deadlatch Paddle

| ITEM | PART NUMBER | DESCRIPTION | UNITS PKGD | 2022 PRICE |
|------|-------------------|---|------------|---------------------|
| 1 | 29-0481-MP | Dogging key | Pkg. of 10 | \$37. ⁰⁰ |
| 2 | 31-0079-MP | Dogging screw | Pkg. of 10 | \$33.00 |
| 3 | 27-0065 | Bushing | Each | \$12. ⁰⁰ |
| 4 | 26-0366-01 | Drive shaft for 1-3/4" doors | Each | \$15. ⁰⁰ |
| 4 | 26-0366-XX | Drive shaft for doors over 1-3/4", specify door thickness | Each | \$30. ⁰⁰ |
| 5 | S277-10R16-603-MP | #10-24 × 1" truss head screw with lockwasher | Pkg. of 10 | \$11. ⁰⁰ |
| 6 | 20-0099 | "PUSH" & "PULL" indicator label | Each | \$7.00 |
| | 41-0119-313 | Paddle assembly, 313 finish | | |
| 7 | 41-0119-335 | Paddle assembly, 335 finish | Each | \$72. ⁰⁰ |
| | 41-0119-628 | Paddle assembly, 628 finish | | |
| 8 | 28-0070-MP | Spring clip | Pkg. of 10 | \$8.00 |
| 9 | 91-0060 | Return spring kit, includes all four springs | Each | \$11. ⁰⁰ |
| 10 | 26-0383N-MP | Driver screw | Pkg. of 10 | \$86. ⁰⁰ |
| 11 | 26-0398N-MP | 3/8"-24 set screw | Pkg. of 10 | \$32. ⁰⁰ |
| 12 | 26-0055 | Shaft | Each | \$7.00 |
| 13 | 91-0914 | Monitoring kit | Each | \$132.00 |
| 14 | N307-516-MP | 5/16-24 jam nut | Pkg. of 10 | \$ 8. 00 |
| 15 | 26-0488-MP | Binder post | Pkg. of 10 | \$34. ⁰⁰ |
| | 80-0180-4591 | Instruction sheet, 4591 | | |
| NS | 80-0180-4591M | Instruction sheet, 4591M | Each | Email Only |
| | 80-0180-4591MA | Instruction sheet, 4591MA | | |

LIST = Refer to current pricelist NS = Not shown







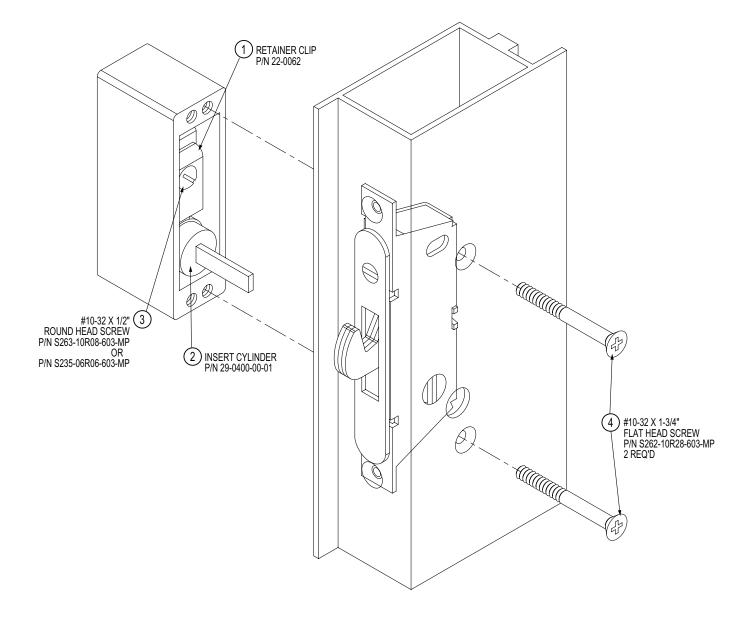
4600 Series Heavy Duty Designer Deadlatch Handles

| ITEM | PART NUMBER | DESCRIPTION | UNITS PKGD | 2022 PRICE |
|------|-------------------|---|------------|----------------------|
| | 22-9153-01R | Lock cover plate, shim, US32D (630) finish | Each | \$12.00 |
| 1 | 22-9153-01-121 | Lock cover plate, shim, 121 finish | Each | \$13. ⁰⁰ |
| 2 | 91-0481-US32D | Trim cover kit, US32D (630) finish | Each | \$72. ⁰⁰ |
| | 31-0991-02-10B | Round lever kit, US10B (613) finish | | |
| | 31-0991-02-630 | Round lever kit, US32D (630) finish | | \$105. ⁰⁰ |
| | 31-0991-03-10B | Square lever kit, US10B (613) finish | E h | |
| | 31-0991-03-630 | Square lever kit, US32D (630) finish | Each | |
| | 31-0991-01-10B | Curved lever kit, US10B (613) finish | | |
| | 31-0991-01-630 | Curved lever kit, US32D (630) finish | | |
| | 31-1010-MD0-10B | Designer lever kit, Centro Series MD, 10B (613) finish | | |
| | 31-1010-MD0-US32D | Designer lever kit, Centro Series MD, US32D (630) finish | | |
| | 31-1010-ME0-10B | Designer lever kit, Aventura Series ME, 10B (613) finish | | |
| | 31-1010-ME0-US32D | Designer lever kit, Aventura Series ME, US32D (630) finish | | |
| | 31-1010-MG0-10B | Designer lever kit, Aventura Series MG, 10B (613) finish | | |
| | 31-1010-MG0-US32D | Designer lever kit, Aventura Series MG, US32D (630) finish | | |
| | 31-1010-MI0-US32D | Designer lever kit, Aventura Series MI, 10B (613) finish | | |
| 3 | 31-1010-MI0-US32D | Designer lever kit, Aventura Series MI, US32D (630) finish | | |
| | 31-1010-MJ0-10B | Designer lever kit, Centro Series MJ, 10B (613) finish | | |
| | 31-1010-MJ0-US32D | Designer lever kit, Centro Series MJ, US32D (630) finish | | *** * ** |
| | 31-1010-MN7-10B | Designer lever kit, Odeon Series MN, left hand, 10B (613) finish | Each | \$164. ⁰⁰ |
| | 31-1010-MN7-US32D | Designer lever kit, Odeon Series MN, left hand, US32D (630) finish | | |
| | 31-1010-MN8-10B | Designer lever kit, Odeon Series MN, right hand, 10B (613) finish | | |
| | 31-1010-MN8-US32D | Designer lever kit, Odeon Series MN, right hand, US32D (630) finish | | |
| | 31-1010-MV7-10B-I | P Designer lever kit, Odeon Series MV, left hand, 10B (613) finish | | |
| | 31-1010-MV7-US32D | Designer lever kit, Odeon Series MV, left hand, US32D (630) finish | | |
| | 31-1010-MV8-10B | Designer lever kit, Odeon Series MV, right hand, 10B (613) finish | | |
| | 31-1010-MV8-US32D | Designer lever kit, Odeon Series MV, right hand, US32D (630) finish | | |
| | 31-1010-MW0-10B | Designer lever kit, Aventura Series MW, 10B (613) finish | | |
| | 31-1010-MW0-US32D | Designer lever kit, Aventura Series MW, US32D (630) finish | | |
| 4 | 4581-01 | Cam plug 1-3/4" | Each | \$30. ⁰⁰ |
| | 91-0482-11 | Mounting kit, 1-3/4" door thickness | | |
| - | 91-0482-12 | Mounting kit, 2" door thickness | | 10-00 |
| 5 | 91-0482-13 | Mounting kit, 2-1/4" door thickness | Each | \$65. ⁰⁰ |
| | 91-0482-14 | Mounting kit, 2-1/2" door thickness | | |
| | 80-0180-417 | Installation instructions | | |
| NS | 80-0180-416 | Template | Each | Email Only |

LIST = Refer to current pricelist NS = Not shown



4024/4025/4026 CYLINDER PULLS



74 CYLINDERS

4024/4025/4026 CYLINDER PULLS

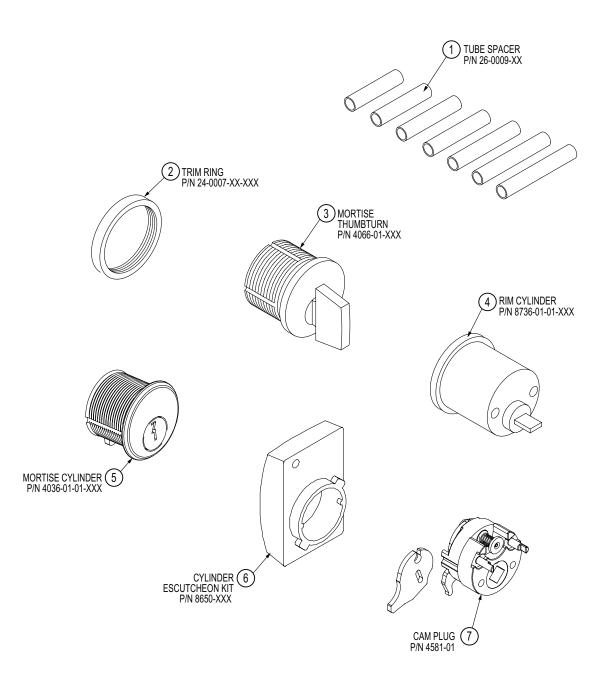
4024/4025/4026 Cylinder Pulls

| ITEM | PART NUMBER | DESCRIPTION | UNITS PKGD | 2022 PRICE |
|------|-------------------|---|------------|--------------------------------|
| 1 | 22-0062 | Retainer clip | Each | \$ 7 . ⁰⁰ |
| 2 | 29-0400-00-01 | Insert cylinder, keyed different | Each | \$36.00 |
| 3 | S263-10R08-603-MP | #10-32 \times 1/2" round head screw | Pkg. of 10 | \$ 8. 00 |
| 3 | S235-06R06-603-MP | #6-32 × 3/8" flat head undercut screw (4024) | Pkg. of 10 | ^{\$} 7. ⁰⁰ |
| 4 | S262-10R28-603-MP | #10-32 × 1-3/4" flat head screw, 4025/4026 | Pkg. of 10 | \$9. ⁰⁰ |
| NS | 26-0252-50-130 | Mounting screws — 4025 cylinder \times cylinder, 2 required | Each | \$11. ⁰⁰ |

NS = Not shown



Accessories & Cylinders



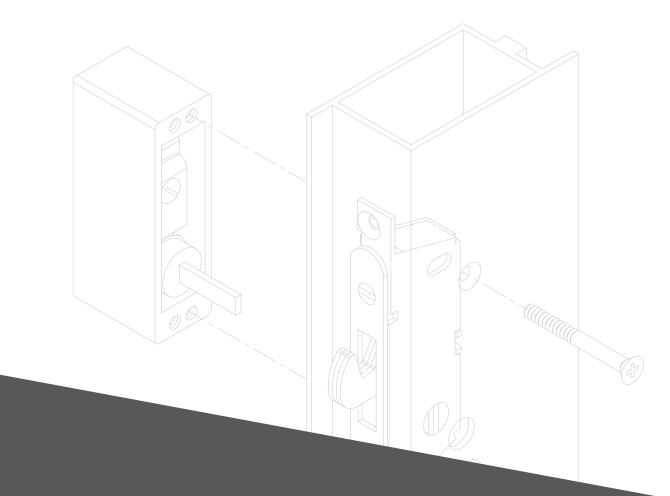
76 ACCESSORIES & CYLINDERS

Accessories & Cylinders

Accessories

| ITEM | PART NUMBER | DESCRIPTION | UNITS PKGD | 2022 PRICE |
|------|----------------|---|--|---------------------|
| | 26-0009-44 | Tube spacer 1-3/8" | | |
| | 26-0009-46 | Tube spacer 1-7/16" | Each Each Each Each Each Each Each | |
| | 26-0009-50 | Tube spacer 1-9/16" | | |
| | 26-0009-52 | Tube spacer 1-5/8" | | \$40.00 |
| 1 | 26-0009-57 | Tube spacer 1-25/32" | Each | \$18. ⁰⁰ |
| | 26-0009-62 | Tube spacer 1-15/16" | Each Each Each Each Each Each | |
| | 26-0009-64 | Tube spacer 2" | | |
| | 26-0009-164 | Tube spacer 1-41/64" | | |
| | 24-0007-02-628 | Trim ring, 1/8", 628 finish | | |
| | 24-0007-03-628 | Trim ring, 3/16", 628 finish | Each Each Each Each | |
| | 24-0007-04-313 | Trim ring, 1/4", 313 finish | | \$4 - 00 |
| 2 | 24-0007-04-628 | Trim ring, 1/4", 628 finish | – Each – | \$15. ⁰⁰ |
| | 24-0007-09-313 | Trim ring, 3/8", 313 finish | | |
| | 24-0007-09-628 | Trim ring, 3/8", 628 finish | - | |
| | 4066-01-130 | Mortise thumbturn, 130 finish | | |
| 3 | 4066-01-313 | Mortise thumbturn, 313 finish | Each | LIST |
| | 4066-01-335 | Mortise thumbturn, 335 finish | | |
| | 8736-01-01-313 | Rim cylinder, 313 finish | | |
| 4 | 8736-01-01-335 | Rim cylinder, 335 finish | Each | LIST |
| | 8736-01-01-628 | Rim cylinder, 628 finish | | |
| | 4036-01-01-313 | Mortise cylinder, 313 finish | | |
| 5 | 4036-01-01-335 | Mortise cylinder, 335 finish | Each | LIST |
| | 4036-01-01-628 | Mortise cylinder, 628 finish | | |
| | 8650-119 | Cylinder escutcheon kit, 119 finish | | |
| | 8650-121 | Cylinder escutcheon kit, 121 finish | | |
| c | 8650-130 | Cylinder escutcheon kit, 130 finish | Each Each Each Each | LICT |
| 6 | 8650-US4 | Cylinder escutcheon kit, US4 (606) finish | Each | LIST |
| | 8650-US32 | Cylinder escutcheon kit, US32 (629) finish | 7 | |
| | 8650-US32D | Cylinder escutcheon kit, US32D (630) finish | | |
| 7 | 4581-01 | Cam plug 1-3/4" | Each | LIST |

LIST = Refer to current pricelist



USA

800 872 3267 | f: 800 232 7329 | adamsrite.com

customerservice.adamsrite@assaabloy.com techsupport.adamsrite@assaabloy.com orders.adamsrite@assaabloy.com

Canada

800 461 3007 | f. 800 461 8989 | assaabloydss.ca

sales.dss.ca@assaabloy.com orders.dss.ca@assaabloy.com

Printed in the U.S.A.

Patent pending and/or patent www.assaabloydss.com/patents.

Copyright \bigcirc 2021, Hanchett Entry Systems, Inc., an ASSA ABLOY Group company. All rights reserved. Reproduction in whole or in part without the express written permission of Hanchett Entry Systems, Inc. is prohibited. AR-070-0522



Experience a safer and more open world